







THE TIME HAS COME WHEN LESS REALLY DOES MEAN MORE. When quality surpasses quantity. When simplifying brings you a sense of unparalleled satisfaction. These are the impetuses behind Modern Craftsman.

Imagine rejecting all that is artificial and embracing something that is real and tangible, something that traces its inspiration back to some of our greatest artisans. Modern Craftsman takes the best design elements from mission, arts and crafts, mid-century modern, and the Pasadena school and creates something that is both of the moment and timeless.

Rooted in the idea that the new American lifestyle is one that harkens back to the true and honest, without hype or spin, Modern Craftsman lets its identity and soul shine through. From exposed joinery and stretcher motifs to industrial hardware, these pieces aren't afraid to showcase the structural details that set them apart.

Not only does Modern Craftsman present distinctive design motifs, the collection offers you a wealth of finish options making it easy to introduce them into your home's decor. Whether you opt for the richness of an almost transparent, misty Mink with charcoal highlights or the casual, relaxed appeal of the Saddle finish, versatility is yours. Select designs are available with a hand-rubbed and skived Tobacco finish or a lighter toned, hand-rubbed Driftwood, testaments to the dedication and craftsmanship found in every selection.

While Modern Craftsman pays homage to its origins, it isn't afraid to impart the practicality of today. Finished in an oil-rubbed bronze, the hardware—simple pull bars and complimentary knobs all softly shaped for comfort—is a testament to the functionality of the collection.

Style is about being true to yourself and embracing the artistry behind a design. Modern Craftsman offers the poise that comes with integrity, as well as the assurance that beauty is attainable. Time to peel away the layers that have held us back and live honestly with individuality.






finish / wood characteristics

With its inspiration coming from the mission, and arts and crafts design movements, the woods and finishes of Modern Craftsman are integral to each piece's overall appeal and style. Veneers are a grade A cathedral cherry combined with rustic maple, mahogany and mindi solids.





The majority of designs, from the bedroom to the other living spaces, are available in Mink or Saddle. Dark, yet transparent, with soft charcoal highlights, Mink offers a pleasing, relaxed appearance. Saddle especially compliments the cherry wood tones, emphasizing them further with artistic distressing, creating a livable, flexible color. Tobacco and Driftwood are two accent finishes available on select pieces. Tobacco lends a rustic quality to the contemporary designs highlighted by a labor intensive chisel technique. On the pieces crafted from sungkai, Driftwood offers a complex, natural tone that is lighter in color. Artistic elements such as rasp, rock, worm hole and chiseling (skiving) are layered on to create complexity and personality. Additional distressing in the form of cow tail, spatter, fly speck, bruising and highlighting further each piece's depth and authenticity. Finally, an application of wool wax and hand-rubbing lend each finished piece a familiar and relatable allure.



hardware

Simplicity is the key to the hand-finished appeal of Modern Craftsman's straightforward bar pulls and knobs. Inspired by industrial fittings, but crafted with comfort in mind, each detail is further set apart by subtle rivets on the rosettes. Finally, an authentic oil-rubbed bronze finish completes the relaxed appeal of the designs.





BAR PULL

KNOB

marble

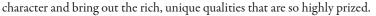
Each piece of natural marble used in Modern Craftsman is unique. The characteristic swirls, vein lines and pattern variations are due to mineral impurities originally present in the limestone and also give marble its color. Consequently your marble



will not be identical in color to the piece shown here. In addition, structural variations of the stone's crystallization cause what appear to be hairline cracks. Like the color variations, the structural variations are not a defect but an important part of any marble's unique character.

leather and its characteristics

Modern Craftsman features only the finest top-grain leather that's been aniline-dyed to give it a more supple texture, greater depth and a rich patina that only gets better with time. Gentle distressing adds to its relaxed and approachable appearance. Because leather is a natural product, both color and texture will vary slightly from hide to hide and even within the same hide. These natural markings and color variations enhance leather's individual










NATURAL CHARACTERISTICS OF LEATHER







HEALED SCAR



SUBTLE VARIATIONS IN COLOR

structural elements as design

From the exposed joinery and uncovered casters to the fitter's margins and overlapping joints, Modern Craftsman revels in its structural elements. After all, at the heart of the design movements that inspired the collection is a love of the craft of wood work—the simple details involved in creating a signature piece from nature.



FITTER'S MARGIN



X BASES



EXPOSED JOINERY



FLATHEAD SCREWS



OVERLAPPING JOINTS



INDUSTRIAL HARDWARE



CASTERS



HAND FINISHED AND STITCHED LEATHER





955-63-31 Picture Box Portfolio Mirror Saddle finish (details p. 40)

955-61-05 **Midcentury Buffet** Saddle finish (details p. 39)







955-61-32 **Breadmaker's Gathering Table** Saddle finish (details p. 38)





955-13-30 Roycroft Display Mirror Hammered metal frame (details p. 40)

955-61-06 **Artisan Riverledge Buffet** Saddle finish (details p. 39)



955-11-60 Craftsman Farms Side Chair Mink finish (details p. 39)



955-11-75 Morris School Arm Chair Mink finish (details p. 39)







Organize and protect your silver with a lined drawer in the Artisan Riverledge Buffet. Making the design even more functional is the laminated work surface with a built-in cutting board and electrical outlets. A hammered metal mirror reflects the warm, casual finish of the buffet.





For ease of entertaining, the Transom Top Taboret opens for additional serving surface. The back slats of the Craftsman Farms Arm Chair extend past the seat for a unique design element.



955-11-38 **Red House Revival Table** Mink finish (details p. 38)





955-11-07 **Transom Top Taboret** Mink finish (details p. 39)



955-11-60 Craftsman Farms Side Chair Mink finish (details p. 39)



955-11-70 **Craftsman Farms Arm Chair** Mink finish (details p. 39)







955-91-34 **Pub Table** Tobacco finish (details p. 38)



955-91-73 Morris School Bar Stool Tobacco finish (details p. 39)



955-71-18 **Robie House Screen** Driftwood finish (details p. 39)







Well-chosen details—a hand-planed finish, a decorative metal band adhered with flat head screws—speak volumes. Distinguishing touches such as hand-applied nail head trim on the back of the Morris School Arm Chair contribute to the artisan appeal.



955-91-30 Exhibition Society Table Tobacco finish (details p. 38)



955-11-65 Morris School Side Chair Mink finish (details p. 39)



955-11-75 Morris School Arm Chair Mink finish (details p. 39)



955-11-13 American Cathedral Server's Closet Mink finish (details p. 39)







955-13-53 **Stowaway Storage Bed** Mink finish; dark leather (details p. 41)



955-13-43 Cabinetmaker's Panel Bed Mink finish (details p. 41)





The timeless draw of craftsmanship can be seen in the joinery of the Elemental Drawer Chest and Nightstand with a fitter's margin (top). The lift-top lid of the Bungalow Bench reveals a roomy, linen-lined storage space.



955-13-72 Bungalow Bench Mink finish; leather; leather tie-on pad (details p. 41)



955-13-13 Elemental Drawer Chest Mink finish (details p. 40)



955-13-83 Elemental Night Stand Mink finish (details p. 40)




955-13-17 Cabinetmaker's Bachelor Chest, Marble Top Mink finish (details p. 40)









Modern functionality is behind the drop-front drawer of the Prairie School Heritage Chest, complete with an electrical cord port. The Stowaway Storage Bed is true to its name with a pull-out drawer in its base.



955-13-53 **Stowaway Storage Bed** Mink finish; dark leather (details p. 41)



955-13-11 Prairie School Heritage Chest Mink finish (details p. 40)





955-73-82 Joinery Cross Table Driftwood finish (details p. 41)











955-13-30 **Roycroft Display Mirror** Hammered metal frame (details p. 40)

955-13-05 Cabinetmaker's Dresser Mink finish (details p. 40)



955-63-10 Cabinetmaker's Drawer Chest Saddle finish (details p. 40)





955-13-31 Picture Box Portfolio Mirror Mink finish (details p. 40)

955-13-06 Elemental Dressing Chest Mink finish (details p. 40)





955-63-13 Elemental Drawer Chest Saddle finish (details p. 40)







955-63-45 Mission Archive Bed Saddle finish (details p. 41)





955-63-31 Picture Box Portfolio Mirror Saddle finish (details p. 40)

955-63-05 Cabinetmaker's Dresser Saddle finish (details p. 40)



955-63-18 Prairie School Bachelor's Chest Saddle finish (details p. 40)



955-63-80 Cabinetmaker's Night Stand Saddle finish (details p. 40)






Touches like the deep cutouts of the Mission Archive Bed speak to the structural focus of the collection. Life is in the details, like the pull-out shelf of the Cabinetmaker's night stand.





955-75-18 **Robie House Screen** Driftwood finish (details p. 42)



Outside doors on the Journeyman's Console have an option for a speaker cloth panel to keep media components out of sight, yet fully functional.



Journeyman's Media Hutch 955-17-31 Journeyman's Console

Mink finish (details p. 43)



955-95-10 **Williamsburg Trestle Table** Tobacco finish (details p. 42)



955-95-16 **Stack-built Elevated Chest** Tobacco finish (details p. 42)





955-95-01 Manhattan Low Bridge Table Tobacco finish (details p. 42)











955-95-05 Byrdcliffe Butterfly Table Tobacco finish (details p. 42)



955-67-51 Journeyman's Media Hutch 955-67-31 Journeyman's Console Saddle finish

(details p. 43)




955-95-13 **Kelmscott Press Drum Table** Tobacco finish (details p. 42)





955-75-03 Henry-Russell Conversation Table Driftwood finish (details p. 42)



955-15-15 Cooper Guild Starburst Table Mink finish (details p. 42)







955-98-03 Colony Floating Drawer Desk Tobacco finish (details p. 44)




955-18-43 Founder's Cubby

955-18-33 Founder's Cabinet Mink finish (details p. 45)



955-11-70 Craftsman Farms Arm Chair Mink finish (details p. 39)





A little touch of the industrial, the campaigne corner bracket and Chocolate leather insert top on the Colony Floating Drawer Desk are fitting accents.



955-11-75 Morris School Arm Chair Mink finish (details p. 39)





The Woodworker's Door Front Desk keeps work relaxed and purposeful with helpful elements like a fold-out keyboard, pull-out work surface and hidden cord management.



955-18-46 Woodworker's Office Hutch 955-18-36 Woodworker's Door Front Desk Mink finish (details p. 45)



Woodworker's Library Hutch



Woodworker's Library Hutch

955-18-32 Mink finish

(details p. 44)

955-18-31 Woodworker's Door Front Cabinet Woodworker's Drawer Front Cabinet Mink finish (details p. 44)







955-98-03 Colony Floating Drawer Desk Chocolate Leather insert top Tobacco finish (details p. 44)



955-68-08 **Writer's Cabinet** Saddle finish (details p. 44)



955-61-70 Craftsman Farms Arm Chair Saddle finish (details p. 39)



955-11 Mink, 955-61 Saddle, 955-71 Driftwood, 955-91 Tobacco

Maple and select hardwood solids; cherry, pecan and maple veneers; simulated wood components on select items



- 32 BREADMAKER'S GATHERING TABLE



- 32 BREADMAKER'S GATHERING TABLE with one 22" leaf

- 32 BREADMAKER'S GATHERING TABLE

Consists of:

- 132 TABLE TOP
- 232 TRESTLE TABLE BASE

Bottom of apron to floor: 27 1/4H (69 cm)
One 22W (56 cm) leaf included; no additional leaves available
Overall: 84W 46D 30H (213 x 117 x 76 cm)
Overall dimensions with leaf: 106W 46D 30H
(269 x 117 x 76 cm)

Available in Mink and Saddle finishes
SEE PAGES 6, 7



- 46 1/2 W **-**




- 30 EXHIBITION SOCIETY TABLE

Bottom of apron to floor: 25 1/4H (64 cm)
Two 20W (51 cm) leaves included; no additional leaves available; metal edgeband with flathead screws
Overall: 72W 46D 30H (183 x 117 x 76 cm)
Overall dimensions with leaves: 112W 46D 30H (284 x 117 x 76 cm)

Available in Tobacco finish only

SEE PAGES 12, 13





- 30 EXHIBITION SOCIETY TABLE



- 30 EXHIBITION SOCIETY TABLE with one 20" leaf



- 30 EXHIBITION SOCIETY TABLE with two 20" leaves

- 38 RED HOUSE REVIVAL TABLE

Consists of:

- 138 ROUND TABLE TOP
- 238 PEDESTAL TABLE BASE

Bottom of apron to floor: 37 1/4H (95 cm) No leaves available

Overall: 42 Diameter 30H (107 x 76 cm)

Available in Mink and Saddle finishes

SEE PAGES 8, 9









- 05 MIDCENTURY BUFFET

SEE PAGES 4, 5

Four drawer; one silver liner; four doors; two adjustable shelves 70 5/8W 18D 42H (179 x 46 x 107 cm) Available in Mink and Saddle finishes





- 06 ARTISAN RIVERLEDGE BUFFET

Flip top with laminated surface when open; butcher block insert in top; one electrical outlet; three drawers; one silver liner; two doors; one adjustable shelf behind each door; one cord hole 64 13/16W 19 1/4D 42H (165 x 49 x 107 cm)

Available in Mink and Saddle finishes SEE PAGES 6, 7



- 13 AMERICAN CATHEDRAL SERVER'S CLOSET

Two doors; two halogen lights with touch switch; three adjustable glass shelves with plate grooves; mirrored back; two drawers; one silver liner; one stationary shelf

57 3/8W 18D 83H (146 x 46 x 211 cm)

Available in Mink and Saddle finishes

SEE PAGES 12, 13





- 07 TRANSOM TOP TABORET

Flip top; two drawers; one silver liner; two doors; one adjustable shelf; casters 35 5/8W 19 1/4D 37 1/8H (90 x 49 x 94 cm) Available in Mink and Saddle finishes

SEE PAGES 8, 9

- 73 MORRIS SCHOOL BAR STOOL

Super Comfort™ seat; Contemporary Chocolate leather Seat: 19 1/2W 19D 30H (50 x 48 x 76 cm) Overall: 19 1/2W 22 5/8D 45 1/8H (50 x 57 x 115 cm)

Available in Tobacco finish only SEE PAGES 10, 11





- 60 CRAFTSMAN FARMS SIDE CHAIR

Super Comfort™ seat; Contemporary Chocolate leather

Seat: 20 15/16W 18 9/16D 19 1/2H (53 x 47 x 50 cm)

Overall: 20 15/16W 25 7/16D 41H

(53 x 65 x 104 cm)

Available in Mink and Saddle finishes

SEE PAGES 6, 7, 8, 9



- 70 CRAFTSMAN FARMS ARM CHAIR

Super Comfort™ seat; Contemporary Chocolate leather

Seat: 20 15/16W 18 19/16D 19 1/2H (53 x 49 x 50 cm)

Arm: 25H (64 cm)

Overall: 23 1/2W 25 7/16D 41H

(60 x 65 x 104 cm)

Available in Mink and Saddle finishes

SEE PAGES 32, 33



- 04 CLEARHOUSE STUDIO CONSOLE

Adjustable glass top 68W 20D 30H (173 x 51 x 76 cm)

SEE PAGE 28



- 18 ROBIE HOUSE SCREEN

Six stationary shelves 86W 21 1/2D 81 5/8H (218 x 55 x 207 cm)

Available in Driftwood finish only

SEE PAGES COVER, 10, 11, 24, 25



- 65 MORRIS SCHOOL SIDE CHAIR

Super Comfort™ seat; Contemporary Chocolate leather Seat: 21 1/8W 19 1/4D 19 1/2H (54 x 49 x 50 cm) Overall: 21 1/8W 25 1/8D 42 1/2H

(54 x 64 x 108 cm)

Available in Mink and Saddle finishes

SEE PAGES 12, 13



- 75 MORRIS SCHOOL ARM CHAIR

Super Comfort™ seat; Contemporary Chocolate leather

Seat: 21 1/8W 19 1/4D 19 1/2H

(54 x 49 x 50 cm) Arm: 25H (64 cm)

Overall: 27W 25 1/8D 42 1/2H

(69 x 64 x 108 cm)

Available in Mink and Saddle finishes

SEE PAGES 6, 7, 12, 13, 34, 35

955-13 Mink, 955-63 Saddle, 955-73 Driftwood, 955-93 Tobacco

Maple and select hardwood solids; cherry, pecan and maple veneers; simulated wood components on select items



- 05 CABINETMAKER'S DRESSER

Ten drawers 67 3/8W 18 15/16D 42 7/16H (171 x 48 x 108 cm) Available in Mink and Saddle finishes SEE PAGES 20, 22, 23



- 06 ELEMENTAL DRESSING CHEST

Sliding tray with felt on bottom, eleven drawers 61 11/16W 20D 45 1/2H (157 x 51 x 116 cm)

Available in Mink and Saddle finishes

SEE PAGES 1, 21



- 10 CABINETMAKER'S DRAWER CHEST

Eight drawers

43W 18 3/4D 58 9/16H (109 x 48 x 149 cm)

Available in Mink and Saddle finishes

SEE PAGE 20



- 11 PRAIRIE SCHOOL HERITAGE CHEST

Two drawers, two doors, one adjustable shelf behind each door, one cord port, one electrical outlet, one drop front drawer 47 1/4W 19D 48 3/16H (120 x 48 x 122 cm)

Available in Mink and Saddle finishes

SEE PAGES 18, 19





- 13 ELEMENTAL DRAWER CHEST

11 drawers

42 1/2W 19D 57H (108 x 48 x 145 cm)

Available in Mink and Saddle finishes

SEE PAGES 16, 17, 21





- 16 CABINETMAKER'S BACHELOR'S CHEST

Four drawers

35 9/16W 18 15/16D 33 11/16H (90 x 48 x 86 cm)

Available in Mink and Saddle finishes





- 17 CABINETMAKER'S BACHELOR'S CHEST, MARBLE TOP

Four drawers; Dark Emperador Marble Overall: 35 9/16W 18 15/16D 33 1/4H (90 x 48 x 84 cm)

Available in Mink and Saddle finishes

SEE PAGES 16, 17





- 18 PRAIRIE SCHOOL BACHELOR'S CHEST

Four drawers, floor light with dimmer switch 35 15/16W 19D 34 3/4H (91 x 48 x 88 cm)

Available in Mink and Saddle finishes

SEE PAGES 22, 23



- 30 ROYCROFT DISPLAY MIRROR

Hammered metal frame.
Beveled plate: 28 3/4W (73 cm)
Overall: 40 3/16W 2 3/8D 44 3/16H
(102 x 6 x 112 cm)

Available in Mink finish only

SEE PAGES 6, 7, 20





- 31 PICTURE BOX PORTFOLIO MIRROR

Beveled plate: 34W 38H (86 x 97 cm) Overall: 38 3/4W 3 3/4D 42 3/4H (98 x 10 x 109 cm)

Available in Mink and Saddle finishes

SEE PAGES 21, 22, 23





- 80 CABINETMAKER'S NIGHT STAND

One pullout, two drawers 28 9/16W 18D 29 1/8H (73 x 46 x 74 cm)

Available in Mink and Saddle finishes

SEE PAGE 23





- 81 CABINETMAKER'S TELEPHONE TABLE

One drawer, one drop front, one stationary shelf 22 9/16W 18D 34H (57 x 46 x 86 cm)

Available in Mink and Saddle finishes





- 83 ELEMENTAL NIGHT STAND

Three drawers 29 5/16W 18D 31 3/16H (74 x 46 x 79 cm)

Available in Mink and Saddle finishes

SEE PAGE 16



- 57 STOWAWAY STORAGE BED 5/o QUEEN

Consists of:

- 152 TRUNK HEADBOARD 5/0 Bored for metal frame 65 3/8W 58 11/16H (166 x 149 cm)
- 252 TRUNK FOOTBOARD 5/o 65 3/8W 16 11/16H (166 x 42 cm)
- (2) 452 STORAGE BOX 5/0-6/6 Contains one 5/0 queen filler panel and one 6/6 king filler panel
- One Drawer 40 7/8W 27D 8 3/4H (104 x 69 x 22 cm)

Dark leather Overall: 65 3/8W 58 11/16H 86 1/8L (166 x 149 x 219 cm)

- 53 STOWAWAY STORAGE BED 6/6 KING

Consists of:

- 154 TRUNK HEADBOARD 6/6 Bored for metal frame 81 1/8W 58 9/16H (206 x 149 cm)
- 254 TRUNK FOOTBOARD 6/6 81 1/8W 16 11/16H (206 x 42 cm)
- (2) 452 STORAGE BOX 5/0-6/6 Contains one 5/0 queen filler panel and one 6/6 king filler panel
- One Drawer 40 7/8W 27D 8 3/4H (104 x 69 x 22 cm)

Dark leather Overall: 81 1/8W 58 9/16H 86 1/8L (206 x 149 x 219 cm)

Available in Mink finish only

SEE PAGES 14, 15, 18, 19



- 72 BUNGALOW BENCH

Leather tie-on pad; lift lid 54 7/16W 18 7/16D 19 9/16H (138 x 47 x 50 cm)

Available in Mink finish only

SEE PAGES 16, 17

- 84 STACK-BUILT ELEVATED CHEST

Three drawers, one stationary shelf 23 1/2W 18D 3OH (60 x 46 x 76 cm)



Available in Tobacco finish only

SEE PAGES 26, 27





- 38 CABINETMAKER'S PANEL BED 5/o QUEEN

Consists of:

- 138 PANEL HEADBOARD 5/0 Bored for metal frame 63 1/2W 60H (161 x 152 cm)
- 238 PANEL FOOTBOARD 5/o 63 5/8W 21H (162 x 53 cm)
- 51 PAIR WOOD RAILS 5/0-6/6 (Bolt)

Bottom of side rail to floor: 7 1/2H (19 cm) Overall: 63 5/8W 60H 90L (162 x 152 x 229 cm)

- 43 CABINETMAKER'S PANEL BED 6/6 KING

Consists of:

- 143 PANEL HEADBOARD 6/0-6/6 Bored for metal frame 79 1/4W 60H (201 x 152 cm)
- 243 PANEL FOOTBOARD 6/6 79 3/8W 21H (202 x 53 cm)
- 51 PAIR WOOD RAILS 5/0-6/6 (Bolt)

Bottom of side rail to floor: 7 1/2H (19 cm) Overall: 79 3/8W 60H 90L (202 x 152 x 229 cm)

- 42 CABINETMAKER'S PANEL BED 6/0 CALIFORNIA KING

Consists of:

- 143 PANEL HEADBOARD 6/0-6/6 Bored for metal frame 79 1/4W 60H (201 x 152 cm)
- 242 PANEL FOOTBOARD 6/o 75 3/8W 21H (191 x 53 cm)
- 58 PAIR WOOD RAILS 6/o (Bolt)

Bottom of side rail to floor: 7 1/2H (19 cm) Overall: 79 1/4W 60H 94L (201 x 152 x 239 cm)

Available in Mink and Saddle finishes

SEE PAGES 16, 17



- 40 MISSION ARCHIVE BED 5/o QUEEN

Consists of:

- 140 PANEL HEADBOARD 5/0 Bored for metal frame 64 1/2W 67 1/16H (164 x 170 cm)
- 240 PANEL FOOTBOARD 5/0 64 1/2W 22 1/2H (164 x 57 cm)
- 51 PAIR WOOD RAILS 5/0-6/6 (Bolt)

Bottom of side rail to floor: $7\,1/4H$ (18 cm) Overall: $64\,1/2W$ $67\,1/16D$ $85\,1/2H$ ($164\times170\times217$ cm)

- 45 MISSION ARCHIVE BED 6/6 KING

Consists of:

- 145 PANEL HEADBOARD 6/0-6/6 Bored for metal frame 80 3/8W 67 1/16H (204 x 170 cm)
- 245 PANEL FOOTBOARD 6/6 80 3/8W 22 1/2H (204 x 57 cm)
- 59 PAIR WOOD RAILS 5/0-6/6 (Bolt)

Bottom of side rail to floor: 7 1/4H (18 cm) Overall: 80 3/8W 67 1/16H 85 1/2L (204 x 170 x 217 cm)

- 44 MISSION ARCHIVE BED 6/o CALIFORNIA KING

Consists of:

- 145 PANEL HEADBOARD 6/0-6/6 Bored for metal frame 80 3/8W 67 1/16H (204 x 170 cm)
- 244 PANEL FOOTBOARD 6/o 76 1/4W 22 1/2H (194 x 57 cm)
- 58 PAIR WOOD RAILS 6/o (Bolt)

Bottom of side rail to floor: 7 1/4H (18 cm) Overall: 80 3/8W 67 1/16H 89 3/4L (204 x 170 x 228 cm)

Available in Mink and Saddle finishes

SEE PAGES 1, 22, 23



Available in Driftwood finish only

SEE PAGES 18, 19



955-15 Mink, 955-75 Driftwood, 955-95 Tobacco

Maple and select hardwood solids; cherry, pecan and maple veneers; simulated wood components on select items





- 15 COOPER GUILD STARBURST TABLE

Glass top, metal finish 17 Diameter 26 1/4H (43 x 67 cm) Available in Mink finish only SEE PAGES 30, 31





- 03 HENRY-RUSSELL CONVERSATION TABLE

One stationary shelf 49 1/2W 26D 20 13/16H (126 x 66 x 53 cm) Available in Driftwood finish only SEE PAGES COVER, 30, 31



- 04 CLEARHOUSE STUDIO CONSOLE

Adjustable glass top 68W 20D 30H (173 x 51 x 76 cm) Available in Driftwood finish only. SEE PAGE 28



- 14 JOINERY CROSS TABLE

29 Diameter 28H (74 x 71 cm)

Available in Driftwood finish only SEE PAGES 18, 19











- 09 HENRY-RUSSELL DRAWER END TABLE

One drawer, one stationary shelf 24 3/8W 28 1/4D 26 7/16H (62 x 72 x 67 cm) Available in Driftwood finish only SEE COVER



- 18 ROBIE HOUSE SCREEN

Six stationary shelves 86W 21 1/2D 81 5/8H (218 x 55 x 207 cm)

Available in Driftwood finish only SEE PAGES COVER, 10, 11, 24, 25





- 01 MANHATTAN LOW BRIDGE TABLE

65 1/2W 30D 20H (166 x 76 x 51 cm) Available in Tobacco finish only SEE PAGES 26, 27





- 05 BYRDCLIFFE BUTTERFLY TABLE

Flip top opens to: 36D (91 cm) Overall: 56W 18D 30 1/16H (142 x 46 x 76 cm)

Available in Tobacco finish only

SEE PAGE 29





- 13 KELMSCOTT PRESS DRUM TABLE

One door (three drawer look); one adiustable shelf 24 3/4 Diameter 24 1/8H (63 x 61 cm) Available in Tobacco finish only SEE PAGES 30, 31



- 16 STACK-BUILT ELEVATED CHEST

Three drawers; one stationary shelf 23 1/2W 18D 30H (60 x 46 x 76 cm) Available in Tobacco finish only

SEE PAGES 26, 27



- 10 WILLIAMSBURG TRESTLE TABLE

One drawer; one stationary shelf 24W 28D 26H (61 x 71 x 66 cm)

Available in Tobacco finish only

SEE PAGES 26, 27

955-17 Mink, 955-67 Saddle, 955-77 Driftwood

Maple and select hardwood solids; cherry, pecan and maple veneers; simulated wood components on select items





- 31 JOURNEYMAN'S CONSOLE

Top has lift lid with electrical access and grommet; four doors; center doors have glass panel option; outside doors have speaker cloth option

Behind center doors: two adjustable shelves; one pullout bottom shelf; removable back panels; cord management openings; ventilation cutouts; surge suppressor

Behind outside doors: two adjustable shelves Accommodates up to a 60" flat panel TV 65W 22 1/2D 28H (165 x 57 x 71 cm)

Available in Mink and Saddle finishes

SEE PAGES 26, 27, 30, 31







-100 INFRARED REMOTE READER

The infrared remote reader transfers your remote control signals to your audio/video components even if they are positioned behind wood panel doors, eliminating the need to insert glass panels. The infrared reader includes a receiver with mounting block, an infrared repeater control unit with power cord and three emitters. Each emitter, when properly positioned on the interior of the case, will transfer your remote control signal to the audio/video components positioned on one shelf. The system is easy to install and use. No programming is needed and the emitters may be repositioned as your audio/video components or configurations change.



- 18 ROBIE HOUSE SCREEN

Six stationary shelves 86W 21 1/2D 81 5/8H (218 x 55 x 207 cm)

Available in Driftwood finish only SEE PAGES COVER, 10, 11, 24, 25



- 51 JOURNEYMAN'S MEDIA HUTCH

Upper area: one stationary horizontal shelf with cord management opening; two stationary and three removable vertical partitions with cord management openings

Lower area: six adjustable shelves; two removable vertical partitions; cord management opening; bottom panel has electrical access lid with grommet

Accommodates up to 42" flat panel TV, or a 60" TV with partitions removed

64 1/2W 12D 54 1/2H (164 x 30 x 138 cm)

- 31 JOURNEYMAN'S CONSOLE

Top has lift lid with electrical access and grommet; four doors; center doors have glass panel option; outside doors have speaker cloth option

Behind center doors: two adjustable shelves; one pullout bottom shelf; removable back panels; cord management openings; ventilation cutouts; surge suppressor

Behind outside doors: two adjustable shelves Accommodates up to a 60" flat panel TV 65W 22 1/2D 28H ($165 \times 57 \times 71$ cm)

Available in Mink and Saddle finishes

SEE PAGES 26, 27, 30, 31





shown with 42" flat panel TV





shown with 60" flat panel TV

955-18 Mink, 955-68 Saddle, 955-78 Driftwood, 955-98 Tobacco

Maple and select hardwood solids; cherry, pecan and maple veneers; simulated wood components on select items



- 03 COLONY FLOATING DRAWER DESK

Consists of:

- 103 DESK TOP
- 203 PAIR METAL BASES

Contemporary Chocolate leather insert top; one pencil tray; three drawers

Overall: 64W 32D 30H (163 x 81 x 76 cm)

Available in Tobacco finish only

SEE PAGES 32, 33, 36, 37





- 05 BYRDCLIFFE BUTTERFLY TABLE

Two drawers

Flip top opens to: 36D (91 cm)

Overall: 56W 18D 30 1/16H (142 x 46 x 76 cm)

Available in Tobacco finish only

SEE PAGE 29

- 08 WRITER'S CABINET

One removable shelf; six removable partitions; wine bottle insert; cord management opening; one drop front drawer; one standard drawer Accommodates up to a 42" flat panel TV 47 3/8W 18D 47 15/16H (120 x 46 x 122 cm)

Available in Mink and Saddle finishes

SEE PAGES 36, 37





- 31 WOODWORKER'S DRAWER FRONT CABINET

Cord management opening in top; one pullout work surface; one drawer with divider and felt liner; one file drawer with lock 23 1/4W 24D 30H (59 x 61 x 76 cm)

Available in Mink and Saddle finishes

SEE PAGES 34, 35



- 45 WOODWORKER'S LIBRARY HUTCH

Two removable vertical partitions; one adjustable shelf; two stationary shelves; cork back panel; task light; cord management openings 23 3/8W 14 3/4D 52 3/4H (59 x 37 x 134 cm)

- 31 WOODWORKER'S DRAWER FRONT

Cord management opening in top; one pullout work surface; one drawer with divider and felt liner; one file drawer with lock 23 1/4W 24D 30H (59 x 61 x 76 cm)

Available in Mink and Saddle finishes

SEE PAGES 34, 35





- 32 WOODWORKER'S DOOR FRONT CABINET

Cord management openings; one pullout work surface; one door; one adjustable shelf; one fully extending pullout shelf 23 1/4W 24D 30H (59 x 61 x 76 cm)

Available in Mink and Saddle finishes

SEE PAGES 34, 35



- 45 WOODWORKER'S LIBRARY HUTCH

Two removable vertical partitions; one adjustable shelf; two stationary shelves; cork back panel; task light; cord management openings 23 3/8W 14 3/4D 52 3/4H (59 x 37 x 134 cm)

- 32 WOODWORKER'S DOOR FRONT CABINET

Cord management openings; one pullout work surface; one door; one adjustable shelf; one fully extending pullout shelf 23 1/4W 24D 30H (59 x 61 x 76 cm)

Available in Mink and Saddle finishes

SEE PAGES 34, 35







-08 Writer's Cabinet shown with 42" flat panel TV



- 18 ROBIE HOUSE SCREEN

Six stationary shelves 86W 21 1/2D 81 5/8H (218 x 55 x 207 cm) Available in Driftwood finish only SEE PAGES COVER, 10, 11, 24, 25



- 33 FOUNDER'S CABINET

SEE PAGES 32, 33

Two file drawers with locks; anti-tilt mechanism 37 3/8W 20D 22 7/16H (95 x 51 x 57 cm) Available in Mink and Saddle finishes



- 43 FOUNDER'S CUBBY

Eleven removable vertical partitions; two adjustable and one stationary shelf; cord management opening 36 7/8W 14D 59 9/16H (94 x 36 x 151 cm)

- 33 FOUNDER'S CABINET

see specs above

Available in Mink and Saddle finishes SEE PAGES 32, 33



- 35 WOODWORKER'S DRAWER FRONT DESK

One pullout work surface; one drawer with divider and felt liner; one file drawer with lock; one drop front keyboard drawer; cord management openings; cord management access door with one stationary shelf and surge suppressor

60W 24D 30H (152 x 61 x 76 cm)

Available in Mink and Saddle finishes





- 46 WOODWORKER'S OFFICE HUTCH

Three doors; one adjustable shelf behind each door; one project shelf with two stationary vertical partitions; three removable vertical partitions; cork back panel; task light; cord management openings 60 1/8W 14 3/4D 52 3/4H (153 x 37 x 134 cm)

- 35 WOODWORKER'S DRAWER FRONT DESK

see specs above

Available in Mink and Saddle finishes

SEE PAGES 34, 35



- 36 WOODWORKER'S DOOR FRONT DESK

One drop front keyboard drawer; one cord management access door with one stationary shelf and surge suppressor; one pullout working surface, one door; cord management openings
Behind door: one adjustable shelf; one

Behind door: one adjustable shelf; one full extension pullout shelf 60W 24D 30H (152 x 61 x 76 cm)

Available in Mink and Saddle finishes





- 46 WOODWORKER'S OFFICE HUTCH

Three doors; one adjustable shelf behind each door; one project shelf with two stationary vertical partitions; three removable vertical partitions; cork back panel; task light; cord management openings 60 1/8W 14 3/4D 52 3/4H (153 x 37 x 134 cm)

- 36 WOODWORKER'S DOOR FRONT DESK

see specs above

Available in Mink and Saddle finishes

SEE PAGES 34, 35

NOTE: Stanley Furniture may find it necessary to make changes to prices, colors, materials, equipment and specifications at any time or even discontinue certain items. We'll try not to, but our lawyers say we have to let you know that it could happen.

