COASTAL LIVING® COLLECTION

Welcome to Coastal Living Resort. NO RESERVATIONS REQUIRED.



MAYBE YOU'VE BEEN THERE. Or maybe you've only dreamed of being there. It's the kind of place where you're apt to see a vintage convertible pull up to the entrance, its owners greeted by name.

The kind of place where beach bonfires light up the night, teenagers text on a floating dock and couples exchange sunset vows against a backdrop of crashing waves. Where plein air painters mingle with movie stars who mingle with surfers who mingle with software developers.

It's a mixture of suntan lotion and Chanel No. 5, of black tie and bare feet, of destroyed jeans and designer shoes. It's paddle surfing and the perfect summer job between sophomore and junior year. It's Route 1–East and West—and thousands of shorelines in between. It's old and new, laid back and sophisticated, casual and elegant ... all at the very same time.

It's the new Coastal Living Resort Collection from Stanley Furniture.

Balanced effortlessly between the breezy simplicity of shore life and the understated elegance of a five-star hotel, *Coastal Living* Resort brings contemporary sophistication to the coast.

Coastal Living Resort feels designed by a sea captain with exquisitely refined taste. Weathered driftwood, burnished boat fittings, louvered shutters, coral and sea grass serve as inspiration for the collection; its worldliness infused from a trip or two to Asia and Scandinavia.

Clean lines combined with heavy distressing and muted, grain-baring finishes and paint colors add to the collection's natural contemporary look. Box cases on antiqued pewter stands lend an industrial vibe, while woven water hyacinth and coral matelassé upholstery keep it firmly rooted in nature.

With *Coastal Living* Resort, escaping to one of America's acclaimed seaside resorts is as easy as walking through your own front door. Check out time: never.







ELEMENTS OF STYLE

finish / wood characteristics




Coastal Living Resort features a pallet of muted colors and finishes that mix and match effortlessly, allowing you the freedom to create your own perfect balance of sophisticated yet casual, without an overwhelming amount of options.

Whether it's painted in one of six nature-inspired colors, stained in light or dark tones or finished in Weathered Pier or Sandy Linen, Coastal Living Resort is all about the wood. Richly grained white oak veneers and hardwood solids show through, lending a casual, authentically natural feel. Heavy physical distressing completes its well-worn, laid-back look.

Due to their unique application processes, pieces offered in Sandy Linen and Weathered Pier are exclusively offered in those finishes. Most other items can be ordered in any paint or stain finish. Certain woven chairs and bar stools are only available in Sea Oat or Sail Cloth.

PAINTS



HIGHLIGHTED GRAIN

COWTAILING

SAND THRU









design elements

Coastal Living Resort blends a transitional cottage look with sophisticated contemporary lines to create a collection that feels casual yet elegant at the same time. Specific design details give the collection its unique look:

TRANSITIONAL COTTAGE

- Proud drawer fronts: drawers stand "proud" of the case front giving the piece dimension
- · Shaped tops: create a transitional feel

SOPHISTICATED CONTEMPORARY

- · Contemporary stretchers and floating tops: spare, Parsons-like bases, and floating tops lend an industrial feel.
- X Motif: maritime-inspired antiqued pewter "X" adds contemporary impact.



PROUD DRAWER FRONTS



SHAPED TOPS



CONTEMPORARY STRETCHERS



FLOATING TOPS



METAL X MOTIFS



VI



hardware

Coastal Living Resort features tarnished steel pulls and knobs, inspired from nautical designs like ship's cleats and cabinet pulls.



COTTAGE CUP PULL



KNOB



CONTEMPORARY BAR PULL

fabric

A natural textured chenille, Solana Sand, is used on the upholstered chairs for the Resort collection. Reef, a complementary coral-patterned matelassé which subtly reinforces the collection's elegant coastal feel, is used on some items.



SOLANA SAND



REEF







062-71-06 **Del Mar Sideboard** Weathered Pier (details p. 48)





TOP: Vertically- and horizontally-woven water hyacinth creates organic comfort.

BOTTOM: The softened edge of the Sundown Retreat Sideboard's top speaks to the collection's transitional cottage roots.



062-A1-63 Water's Edge Woven Side Chair Sail Cloth (details p. 48)



062-A1-73 Water's Edge Woven Arm Chair Sail Cloth (details p. 48)





062-E1-34 Seascape Table Urchin (details p. 46)



062-63-31 **Day's End Mirror** Sea Oat (details p. 49)



062-61-07 Sundown Retreat Sideboard Sea Oat (details p. 46)

SAIL CLOTH





TOP: An antiqued pewter trestle base combined with a Weathered Pier finish lend an industrial feel to the Shelter Bay Table.

MIDDLE: Felt-lined drawer in the Esplanade Buffet offers protection for family heirlooms.

BOTTOM: A bottle shelf in an antiqued pewter finish gives the Del Mar Serving Table a hint of industrial functionality.





062-71-36 Shelter Bay Table Weathered Pier (details p. 48)



062-71-65 **By The Bay Dining Chair** Weathered Pier (details p. 48)



062-71-75 **By The Bay Host Chair** Weathered Pier (details p. 48)



062-F1-05 **Esplanade Buffet** Stormy Night (details p. 46)



062-71-08 **Del Mar Serving Table** Weathered Pier (details p. 48)



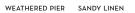
062-F3-31 Day's End Mirror Stormy Night (details p. 49)





062-D1-60 Heritage Coast Side Chair





DUNE

The Curl Tide Flip Top Table MULTI-FUNCTIONAL FOR SMALL SPACES



TOP: A small space solution, the Soledad Promenade Leg Table expands to easily seat eight.

BOTTOM: Antiqued metal and wood reflect a casual elegance in the Pacific Pointe Landscape Mirror.





062-A1-32 Soledad Promenade Leg Table Sail Cloth (details p. 46)



062-D1-60 **Heritage Coast Side Chair** Dune (details p. 46)



062-D1-70 Heritage Coast Arm Chair Dune (details p. 46)



062-21-30 Pacific Pointe Landscape Mirror Sandy Linen (details p. 47)



062-61-05 **Esplanade Buffet** Sea Oat (details p. 46)





062-71-18 **Lake Shore Étagère** Weathered Pier (details p. 48)



Adjustable shelves maximize storage and display flexibility on the Lake Shore Étagère.



062-A1-84 **Dockside Hideaway Bar Stool** Sail Cloth (details p. 48)

SAIL CLOTH

Airy open shelves give a lesson

1

8







062-23-02 Ocean Breakers Dresser Sandy Linen (details p. 50)







TOP: Natural coral-patterned upholstery on the Surfside Bed End Bench hints at life by the sea.

MIDDLE, BOTTOM: The Eddy's Landing Lamp Table features a scalloped edge with antiqued pewter inlay and tentacle-like antiqued pewter legs gathered by a leather collar.

062-73-08 Eddy's Landing Lamp Table Weathered Pier (details p. 50) 062-C3-47 Sunrise Sanctuary Sleigh Bed Morning Fog (details p. 50)

CHANNEL MARKER

Drift off to sleep surrounded by the sea.

062-23-72 Surfside Bed End Bench Sandy Linen (details p. 50)

Constant of Lot of Lot

062-13-13 **Tranquility Isle Drawer Chest** Channel Marker (details p. 49)

10000

i sile

1 - allow





062-73-41 Water Meadow Woven Bed Weathered Pier (details p. 51)

Woven water hyacinth and a Weathered Pier frame bring a contemporary feel to the Water Meadow Woven Bed.



062-A3-80 **Haven's Harbor Night Stand** Sail Cloth (details p. 49)





SANDY LINEN







062-23-30 Pacific Pointe Landscape Mirror Sandy Linen (details p. 50)

062-F3-06 **Tranquility Isle Dresser** Stormy Night (details p. 49)





062-13-13 Tranquility Isle Drawer Chest Channel Marker (details p. 49)

CHANNEL MARKER



062-B3-31 **Day's End Mirror** Dolphin (details p. 49)

062-B3-05 **Haven's Harbor Dresser** Dolphin (details p. 49)







062-E3-16 **Cape Comber Bachelor's Chest** Urchin (details p. 49)







TOP: The striking Cape Comber Panel Bed draws its design inspiration from louvered shutters.

BOTTOM: A roomy drawer and two shelves maximize storage and functionality in the Tranquility Isle Night Stand.



O62-A3-45 **Cape Comber Panel Bed** Sail Cloth (details p. 50)




062-C3-83 **Tranquility Isle Night Stand** Morning Fog (details p. 49)





062-D3-11 Haven's Harbor Media Chest Dune (details p. 49)





NOW THAT'S SMART.

TOP: A drop-down drawer allows the Haven's Harbor Media Chest to double as a media stand.

LEFT: A space-saving pull out shelf transforms it from clotheshorse to workhorse.



The secret to casual sophistication? EMBRACE AN ECLECTIC MIX OF LIGHT AND DARK PAINTS, STAINS AND FINISHES.



062-13-47 Sunrise Sanctuary Sleigh Bed Channel Marker (details p. 50)



062-23-72 **Surfside Bed End Bench** Sandy Linen (details p. 50)



062-A3-81 **Tranquility Isle Telephone Table** Sail Cloth (details p. 49)



SANDY LINEN





062-B5-06 Cape Comber Console Table Dolphin (details p. 51)





The Windward Dune Cocktail Table's two pullout drawers and a bottom shelf maximize storage and display.





062-75-01 Windward Dune Cocktail Table Weathered Pier (details p. 52)



062-77-18 Lake Shore Étagère Weathered Pier (details p. 52)



062-75-10 Windward Dune End Table Weathered Pier (details p. 52)







TOP: The Driftwood Flats Cocktail Table reinterprets the collection's contemporary signature X motif.

BOTTOM: Pocket doors and adjustable shelves give the Ocean Breakers Console space-saving functionality.



062-75-02 Driftwood Flats Cocktail Table Weathered Pier (details p. 52)



062-27-31 Ocean Breakers Console Sandy Linen (details p. 52)




062-75-14 Driftwood Flats End Table Weathered Pier (details p. 52)

A fresh take on driftwood sets the scene

R






TOP: The split-bamboo inspired case of the Curl Tide Flip Top Table hides a handy storage drawer.

MIDDLE: Antiqued pewter legs showcase an elegant curve.

BOTTOM: The Castaway Drum Table features a handy pullout shelf and a door in the case reveals adjustable interior storage.





062-25-03 **Curl Tide Flip Top Table** Sandy Linen (details p. 51)



062-11-70 **Heritage Coast Arm Chair** Channel Marker (details p. 46)



062-25-13 **Castaway Drum Table** Sandy Linen (details p. 51)





TOP: Three roomy drawers make the Cape Comber Chairside Chest an ideal spot to hide those essentials that can clutter your room.

BOTTOM: The Windward Dune Cocktail Table's two pullout drawers and a bottom shelf maximize storage and display.



062-75-01 Windward Dune Cocktail Table Weathered Pier (details p. 52)



062-27-31 Ocean Breakers Console Sandy Linen (details p. 52)

062-F5-15 Cape Comber Chairside Chest

Stormy Night

(details p. 51)



062-75-08 **Eddy's Landing Lamp Table** Weathered Pier (details p. 52)



Proof that furniture, not walls, defines a room.







TOP: A fixed tray shelf extends the storage for the Del Mar Serving Table.

MIDDLE: Inspired by an antique celestial orb, the base on the Sol Playa Martini Table creates an intoxicating industrial vibe.

BOTTOM: At only 11 1/2 inches deep, the Palisades Sofa Table can squeeze into even the tightest spaces.



O62-25-16 Sol Playa Martini Table Sandy Linen (details p. 51)



062-25-05 **Palisades Sofa Table** Sandy Linen (details p. 51)



062-75-12 **Del Mar Serving Table** Weathered Pier (details p. 52)







1

062-28-03

Sandy Linen (details p. 53)




062-77-18 Lake Shore Étagère Weathered Pier (details p. 52)

SAIL CLOTH

One great work of art will likely inspire another.

DINING



- 60 HERITAGE COAST SIDE CHAIR

Seat height: 19 1/4H (49 cm)

Available in all paint finishes

(55 x 65 x 97 cm)

SEE PAGES 12, 13, 14, 15

Overall: 21 3/4W 25 1/2D 38H

Super Comfort™ seat; Solana Sand fabric

Available in Channel Marker and Sea Oat stains

- 70 HERITAGE COAST ARM CHAIR

Arm height: 25H (64 cm)

(55 x 65 x 97 cm)

Seat height: 19 1/4H (49 cm)

Available in all paint finishes

SEE PAGES 12, 13, 14, 15, 38, 39

Overall: 21 3/4W 25 1/2D 38H

Super Comfort™ seat; Solana Sand fabric

Available in Channel Marker and Sea Oat stains



- 34 SEASCAPE TABLE No leaves available Bottom of apron to floor: 28 3/16H (72 cm) Overall: 46 1/4W 46 1/4D 30H (117 x 117 x 76 cm)

Available in Channel Marker and Sea Oat stains Available in all paint finishes

SEE PAGES COVER, 8, 9



062-21 Sandy Linen Select hardwood solids; American white oak veneers

062-21









- 03 CURL TIDE FLIP TOP TABLE One drawer; flip top with four pullout supports opens to: 32 5/8D (83 cm) Overall: 56 5/16W 16 5/16D 31H (143 × 41 × 79 cm)

Available in Sandy Linen finish only

SEE PAGES 12, 13, 38, 39, 44, 45



- 30 PACIFIC POINTE LANDSCAPE MIRROR Wood and metal frame 44W 2D 38H (112 x 5 x 97 cm)

Available in Sandy Linen finish only

SEE PAGES 14, 15, 24





062-61 Sea Oat; 062-A1 Sail Cloth Select hardwood solids;

American white oak veneers

- 63 WATER'S EDGE WOVEN SIDE CHAIR

Super Comfort[™] seat; Solana Sand fabric; woven water hyacinth on back and seat trim Seat height: 19 1/4H (49 cm) Overall: 20W 26 3/4D 41H (51 x 68 x 104 cm)



Available in Sea Oat and Sail Cloth finishes only

SEE PAGES 8, 9, 44, 45

- 73 WATER'S EDGE WOVEN ARM CHAIR

Super Comfort™ seat; Solana Sand fabric; woven water hyacinth on back and seat trim

Arm height: 25H (64 cm) Seat height: 19 1/4H (49 cm) Overall: 23 3/8W 26 3/4D 41H (59 x 68 x 104 cm)



Available in Sea Oat and Sail Cloth finishes only

SEE PAGES 8, 9

- 69 DOCKSIDE HIDEAWAY CLUB CHAIR

Super Comfort[™] seat; Solana Sand fabric; woven water hyacinth on back; casters

Arm height: 25H (64 cm) Seat height: 19 1/2H (50 cm) Overall: 24W 25D 36H (61 x 64 x 91 cm)



Available in Sea Oat and Sail Cloth finishes only

SEE COVER

- 84 DOCKSIDE HIDEAWAY BAR STOOL

Super Comfort[™] seat; Solana Sand fabric; woven water hyacinth on back; metal plate foot rest Arm height: 33 1/4H (84 cm) Seat height: 30H (76 cm) Overall: 23 1/4W 23 11/16D 45H (59 x 60 x 114 cm)

Available in Sea Oat and Sail Cloth finishes only

SEE PAGES 16, 17

- 74 DOCKSIDE HIDEAWAY COUNTER STOOL

Super Comfort™ seat; Solana Sand fabric; woven water hyacinth on back; metal plate foot rest Arm height: 27 1/4H (69 cm) Seat height: 24H (61 cm) Overall: 23 1/4W 23 11/16D 39H (59 x 60 x 99 cm)

Available in Sea Oat and Sail Cloth finishes only



062-71 Weathered Pier Select hardwood solids; American white oak veneers

062-71



- 06 DEL MAR SIDEBOARD Four drawers; two stationary shelves; aged iron base 70W 19D 37 5/16H (178 x 48 x 95 cm) Available in Weathered Pier finish only

SEE PAGES 6, 7



- 08 DEL MAR SERVING TABLE

One drawer; one stationary shelf; serving tray; bottle storage; aged iron base 36W 21D 39 3/4H (91 x 53 x 101 cm)

Available in Weathered Pier finish only

SEE PAGES 10, 11, 12, 13, 42, 43



- 18 LAKE SHORE ÉTAGÈRE Textured metal, shipped with two additional

outside shelves Third row: full length removeable shelf TV area with third shelf from top removed: 42W 15D 31H (107 x 38 x 79 cm) Overall: 74W 16D 69 3/4H (188 x 41 x 177 cm)

Available in Weathered Pier finish only

SEE PAGES 16, 17, 34, 35, 44, 45



110 W

86 W





- 36 SHELTER BAY TABLE

Consists of:

- 136 SHELTER BAY TABLE TOP - 236 SHELTER BAY TABLE BASE

Bottom of apron to floor: 25 3/4H (65 cm) Two 12" (30 cm) bread board end leaves; seats ten when fully extended Overall: 86W 46D 30H (218 x 117 x 76 cm) Overall dimensions with leaves: 110W 46D 30H (279 x 117 x 76 cm)

Available in Weathered Pier finish only

SEE PAGES 10, 11

- 65 BY THE BAY DINING CHAIR

Super Comfort[™] seat; Solana Sand fabric Seat height: 19 1/4H (49 cm) Overall: 25 3/4W 24 1/2D 38H (65 x 62 x 97 cm)

Available in Weathered Pier finish only

SEE PAGES 10, 11



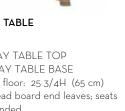
- 75 BY THE BAY HOST CHAIR

Super Comfort[™] seat; Solana Sand fabric; Outside back fabric: Reef Arm height: 25H (64 cm) Seat height: 19 1/4H (49 cm) Overall: 24W 27 1/2D 41H (61 x 70 x 104 cm)



Available in Weathered Pier finish only

SEE PAGES 10, 11



BEDROOM

062-13 Channel Marker; 062-63 Sea Oat; 062-A3 Sail Cloth; 062-B3 Dolphin; 062-C3 Morning Fog; 062-D3 Dune; 062-E3 Urchin; 062-F3 Stormy Night

Select hardwood solids; American white oak veneers



- 05 HAVEN'S HARBOR DRESSER Twelve drawers 66 13/16W 21D 44 3/4H (170 x 53 x 114 cm)

Available in Channel Marker and Sea Oat stains Available in all paint finishes

SEE PAGE 25



- o6 **TRANQUILITY ISLE DRESSER** Twelve drawers

64 3/4W 20D 44 3/4H (164 x 51 x 114 cm)

Available in Channel Marker and Sea Oat stains Available in all paint finishes

SEE PAGE 24



- 11 HAVEN'S HARBOR MEDIA CHEST

Four standard drawers; one drop front drawer; one pullout work surface; vented back; surge protection device Top of pullout work surface to floor: 29 1/2H (75 cm) Overall: 48W 21D 47H (122 x 53 x 119 cm)

Available in Channel Marker and Sea Oat stains Available in all paint finishes

SEE PAGES 28, 29



- 13 TRANQUILITY ISLE DRAWER CHEST Nine drawers

44W 20D 58 1/4H (112 x 51 x 148 cm)

Available in Channel Marker and Sea Oat stains Available in all paint finishes

SEE PAGES 21, 24



- 16 CAPE COMBER BACHELOR'S CHEST Three drawers

35W 19D 33H (89 x 48 x 84 cm)

Available in Channel Marker and Sea Oat stains Available in all paint finishes

SEE PAGE 25



- **31 DAY'S END MIRROR** 44W 38H (112 x 97 cm)

Available in Channel Marker and Sea Oat stains Available in all paint finishes

SEE PAGES 8, 9, 10, 11, 25



- 80 **HAVEN'S HARBOR NIGHT STAND** Three drawers 28W 18 1/2D 30H (71 x 47 x 76 cm)

Available in Channel Marker and Sea Oat stains Available in all paint finishes

SEE PAGES 22, 23



- 81 **TRANQUILITY ISLE TELEPHONE TABLE** One fixed partition; two drawers; one stationary shelf 22W 18D 34H (56 x 46 x 86 cm)

Available in Channel Marker and Sea Oat stains Available in all paint finishes

SEE PAGES 30, 31



- 83 TRANQUILITY ISLE NIGHT STAND

One drawer; two stationary shelves 26W 18D 28H (66 x 46 x 71 cm)

Available in Channel Marker and Sea Oat stains Available in all paint finishes

SEE PAGES 26, 27

BEDROOM

062-13 Channel Marker; 062-63 Sea Oat; 062-A3 Sail Cloth; 062-B3 Dolphin; 062-C3 Morning Fog; 062-D3 Dune; 062-E3 Urchin; 062-F3 Stormy Night

Select hardwood solids; American white oak veneers



- 40 CAPE COMBER PANEL BED 5/0 QUEEN

Consists of:

- 140 CAPE COMBER PANEL HEADBOARD 5/0 Bored for metal frame 66W 2 5/8D 62 1/8H (168 x 7 x 158 cm)
- 240 CAPE COMBER PANEL FOOTBOARD 5/0
- 66W 25/8D 261/4H (168 x 7 x 67 cm) - 340 PAIR PANEL BED RAILS 5/0 Three center slats; three center feet 87/8H 82L (23 x 208 cm)

Bottom of side rail to floor: 6 3/4H (17 cm) Overall: 66W 621/8H 871/4L (168 x 158 x 222 cm)

- 45 CAPE COMBER PANEL BED 6/6 KING

Consists of

- 145 CAPE COMBER PANEL HEADBOARD 6/0-6/6 Bored for metal frame 81 3/4W 2 5/8D 62 1/8H (208 x 7 x 158 cm)
- 245 CAPE COMBER PANEL FOOTBOARD 6/0-6/6 81 3/4W 2 5/8D 26 1/4H (208 x 7 x 67 cm)
- 345 PAIR PANEL BED RAILS 6/6 Three slats; three center feet
- 87/8H 82L (23 x 208 cm)

Bottom of side rail to floor: 6 3/4H (17 cm) Overall: 81 3/4W 62 1/8H 87 1/4L (208 x 158 x 222 cm)

- 48 CAPE COMBER PANEL BED 6/0 CALIFORNIA KING

Consists of

- 145 CAPE COMBER PANEL HEADBOARD 6/0-6/6 Bored for metal frame 81 3/4W 2 5/8D 62 1/8H (208 x 7 x 158 cm)
- 245 CAPE COMBER PANEL FOOTBOARD 6/0-6/6 81 3/4W 2 5/8D 26 1/4H (208 x 7 x 67 cm)
- 60 PAIR PANEL BED RAILS 6/0 Three slats; three center feet 87/8H 86L (23 x 218 cm)

Bottom of side rail to floor: 6 3/4H (17 cm) Overall: 81 3/4W 62 1/8H 91 1/4L (208 x 158 x 232 cm)

Available in Channel Marker and Sea Oat stains Available in all paint finishes



- 42 SUNRISE SANCTUARY SLEIGH BED 5/O QUEEN

Consists of:

- 142 SUNRISE SANCTUARY SLEIGH HEADBOARD 5/0
- 73 1/2W 10 1/4D 56H (187 x 26 x 142 cm) - 242 SUNRISE SANCTUARY SLEIGH
- FOOTBOARD 5/0 65 5/16W 2 5/8D 20H (166 x 7 x 51 cm) - 342 PAIR SLEIGH BED RAILS 5/0 Three slats; three center feet 14 1/2H 82L (37 x 208 cm)

Bottom of side rail to floor: 5 1/2H (14 cm) Overall: 73 1/2W 56H 94 7/8L (187 x 142 x 241 cm)

- 47 SUNRISE SANCTUARY SLEIGH BED 6/6 KING

Consists of:

- 147 SUNRISE SANCTUARY SLEIGH
- HEADBOARD 6/0-6/6
- 89 1/2W 10 1/4D 56H (227 x 26 x 142 cm) - 247 SUNRISE SANCTUARY SLEIGH
- FOOTBOARD 6/0-6/6 81 5/16W 2 5/8D 20H (207 x 7 x 51 cm)
- 347 PAIR SLEIGH BED RAILS 6/6 Three slats: three center feet
- 14 1/2H 82L (37 x 208 cm)

Bottom of side rail to floor: 5 1/2H (14 cm) Overall: 89 1/2W 56H 94 7/8L (227 x 142 x 241 cm)

- 50 SUNRISE SANCTUARY SLEIGH BED 6/0 CALIFORNIA KING

Consists of - 147 SUNRISE SANCTUARY SLEIGH HEADBOARD 6/0-6/6 89 1/2W 10 1/4D 56H (227 x 26 x 142 cm) - 247 SUNRISE SANCTUARY SLEIGH FOOTBOARD 6/0-6/6 81 5/16W 2 5/8D 20H (207 x 7 x 51 cm) - 61 PAIR SLEIGH BED RAILS 6/0 Three slats: three center feet 14 1/2H 86L (37 x 218 cm)

Bottom of side rail to floor: 5 1/2H (14 cm) Overall: 89 1/2W 56H 98 7/8L (227 x 142 x 251 cm)

Available in Channel Marker and Sea Oat stains Available in all paint finishes

SEE PAGES 20, 21, 30, 31

062-23 Sandy Linen Select hardwood solids;

American white oak veneers

062-23



- 02 OCEAN BREAKERS DRESSER Ten drawers 44 1/8W 19 1/2D 38 9/16H (112 x 50 x 98 cm) Available in Sandy Linen finish only SEE PAGES 18, 19



- 30 PACIFIC POINTE LANDSCAPE MIRROR

Wood and metal frame 44W 2D 38H (112 x 5 x 97 cm)

Available in Sandy Linen finish only

SEE PAGES 14, 15, 24



- 72 SURFSIDE BED END BENCH Reef fabric with tacks 60W 19D 27 1/2H (152 x 48 x 70 cm) Available in Sandy Linen finish only SEE PAGES 20, 21, 30, 31



062-73 Weathered Pier

Select hardwood solids; American white oak veneers

062-73

- 08 FDDY'S LANDING LAMP TABLE

Antiqued pewter inlay in top; woven leather wrapping around iron base 32 Diameter 30H (81 x 76 cm)

Available in Weathered Pier finish only

SEE PAGES 20, 40, 41

SEE PAGES 26, 27





062-73 Weathered Pier Select hardwood solids; American white oak veneers

062-73



- 41 WATER MEADOW WOVEN BED 5/O QUEEN

Consists of:

- 141 WATER MEADOW WOVEN HEADBOARD 5/0 Bored for metal frame
- 65 5/16W 2 7/8D 65H (166 x 7 x 165 cm) - 241 WATER MEADOW WOVEN FOOTBOARD 5/0 65W 2D 16H (165 x 5 x 41 cm)
- 341 PAIR WOVEN BED RAILS 5/0 Three slats; three center feet 10 3/4H 82L (27 x 208 cm)

Woven water hyacinth Bottom of side rail to floor: 5 1/4H (13 cm) Overall: 65 5/16W 65H 86 7/8L (166 x 165 x 221 cm)

- 46 WATER MEADOW WOVEN BED 6/6 KING

Consists of:

- 146 WATER MEADOW WOVEN HEADBOARD 6/0-6/6
- Bored for metal frame 81W 2 7/8D 65H (206 x 7 x 165 cm)
- 246 WATER MEADOW WOVEN FOOTBOARD 6/0-6/6 80 13/16W 2D 16H (205 x 5 x 41 cm)
- 346 PAIR WOVEN BED RAILS 6/6 Three slats; three center feet 10 3/4H 82L (27 x 208 cm)

Woven water hyacinth Bottom of side rail to floor: 5 1/4H (13 cm) Overall: 81W 65H 86 7/8L (206 x 165 x 221 cm)


- 49 WATER MEADOW WOVEN BED 6/0 CALIFORNIA KING

Consists of:

- 146 WATER MEADOW WOVEN HEADBOARD 6/0-6/6 Bored for metal frame
 81W 2 7/8D 65H (206 x 7 x 165 cm)
 - 246 WATER MEADOW WOVEN FOOTBOARD 6/0-6/6
 80 13/16W 2D 16H (205 x 5 x 41 cm)
- 62 PAIR WOVEN BED RAILS 6/0 Three slats; three center feet 10 3/4H 86L (27 x 218 cm)

Woven water hyacinth Bottom of side rail to floor: 5 1/4H (13 cm) Overall: 81W 65H 90 7/8L (206 x 165 x 231 cm)

Available in Weathered Pier finish only



062-15 Channel Marker; 062-65 Sea Oat; 062-A5 Sail Cloth; 062-B5 Dolphin; 062-C5 Morning Fog; 062-D5 Dune; 062-E5 Urchin; 062-F5 Stormy Night

Select hardwood solids; American white oak veneers



- 06 CAPE COMBER CONSOLE TABLE Twelve drawers

59 3/4W 14D 37 1/4H (152 x 36 x 95 cm)

Available in Channel Marker and Sea Oat stains Available in all paint finishes

SEE PAGES 32, 33



- 15 CAPE COMBER CHAIRSIDE CHEST Three drawers 26W 19D 29 1/4H (66 x 48 x 74 cm)

Available in Channel Marker and Sea Oat stains Available in all paint finishes

SEE PAGES 40, 41



062-25 Sandy Linen

Select hardwood solids; American white oak veneers

062-25









- 03 CURL TIDE FLIP TOP TABLE One drawer; flip top with four pullout supports opens to: 32 5/8D (83 cm) Overall: 56 5/16W 16 5/16D 31H (143 × 41 × 79 cm)

Available in Sandy Linen finish only

SEE PAGES 12, 13, 38, 39, 44, 45



- 05 **PALISADES SOFA TABLE** Three drawers; on stationary shelf 84W 11 1/2D 34H (213 x 29 x 86 cm)

Available in Sandy Linen finish only

SEE PAGES 42, 43



- 13 CASTAWAY DRUM TABLE One door; one pullout shelf above door; one adjustable shelf 26 3/4 Diameter 28H (68 x 71 cm) Available in Sandy Linen finish only

SEE PAGES 38, 39

- 16 SOL PLAYA MARTINI TABLE

14W 16 1/2D 27 1/2H (36 x 42 x 70 cm) Available in Sandy Linen finish only SEE PAGES 42, 43



062-75 Weathered Pier

Select hardwood solids; American white oak veneers

062-75



- 01 **WINDWARD DUNE COCKTAIL TABLE** Two drawers; one stationary shelf 52W 28D 21 1/4H (132 × 71 × 54 cm)

Available in Weathered Pier finish only

SEE PAGES 34, 35, 40, 41



- 02 DRIFTWOOD FLATS COCKTAIL TABLE Glass top: 50W 1/2D 28L (127 x 1 x 71 cm) 50W 29D 19 3/4H (127 x 74 x 50 cm)

Available in Weathered Pier finish only

SEE PAGES 36, 37



- 08 EDDY'S LANDING LAMP TABLE

Antiqued pewter inlay in top; woven leather wrapping around antiqued pewter iron base 32 Diameter 30H (81 x 76 cm)

Available in Weathered Pier finish only

SEE PAGES 20, 40, 41



- 10 WINDWARD DUNE END TABLE One drawer; one stationary shelf 25W 28D 27 1/4H (64 x 71 x 69 cm)

Available in Weathered Pier finish only

SEE PAGE 34



- 12 DEL MAR SERVING TABLE One drawer; one stationary shelf; serving tray; bottle storage; aged iron base 36W 21D 39 3/4H (91 x 53 x 101 cm)

Available in Weathered Pier finish only

SEE PAGES 10, 11, 12, 13, 42, 43



- 14 DRIFTWOOD FLATS END TABLE Glass top: 28W 1/2D 28L (71 x 1 x 71 cm) 28W 28D 26 1/2H (71 x 71 x 67 cm)

Available in Weathered Pier finish only SEE PAGES 36, 37



- 18 LAKE SHORE ÉTAGÈRE

Textured metal, shipped with two additional outside shelves

Third row: full length removeable shelf TV area with third shelf from top removed: 42W 15D 31H (107 x 38 x 79 cm) Overall: 74W 16D 69 3/4H (188 x 41 x 177 cm)

Available in Weathered Pier finish only

SEE PAGES 16, 17, 34, 35, 44, 45



062-17 Channel Marker; 062-67 Sea Oat; 062-A7 Sail Cloth; 062-B7 Dolphin; 062-C7 Morning Fog; 062-D7 Dune; 062-E7 Urchin; 062-F7 Stormy Night

Select hardwood solids; American white oak veneers



- 11 HAVEN'S HARBOR MEDIA CHEST

Four standard drawers; one drop front drawer; one pullout work surface; vented back; surge protection device Top of pullout work surface to floor: 29 1/2H (75 cm) Overall: 48W 21D 47H (122 x 53 x 119 cm)

Available in Channel Marker and Sea Oat stains Available in all paint finishes

SEE PAGES 28, 29



062-27 Sandy Linen Select hardwood solids; American white oak veneers

062-27



- 31 OCEAN BREAKERS CONSOLE Four doors; pocket doors in center Behind outside doors: one drawer; two adjustable shelves Behind center doors: three adjustable shelves 71 3/4W 20D 35H (182 x 51 x 89 cm)

Available in Sandy Linen finish only

SEE PAGES 36, 37, 40, 41



062-77 Weathered Pier Select hardwood solids: American white oak veneers

062-77



- 18 LAKE SHORE ÉTAGÈRE

Textured metal, shipped with two additional outside shelves Third row: full length removeable shelf TV area with third shelf from top removed: 42W 15D 31H (107 x 38 x 79 cm) Overall: 74W 16D 69 3/4H (188 x 41 x 177 cm)

Available in Weathered Pier finish only

SEE PAGES 16, 17, 34, 35, 44, 45



062-18 Channel Marker; 062-68 Sea Oat; 062-A8 Sail Cloth; 062-B8 Dolphin; 062-C8 Morning Fog; 062-D8 Dune; 062-E8 Urchin; 062-F8 Stormy Night

Select hardwood solids; American white oak veneers



- 11 HAVEN'S HARBOR MEDIA CHEST

Four standard drawers; one drop front drawer; one pullout work surface; vented back; surge protection device Top of pullout work surface to floor: 29 1/2H (75 cm) Overall: 48W 21D 47H (122 x 53 x 119 cm)

Available in Channel Marker and Sea Oat stains Available in all paint finishes

SEE PAGES 28, 29



062-28 Sandy Linen Select hardwood solids; American white oak veneers

062-28









- 03 CURL TIDE FLIP TOP TABLE One drawer; flip top with four pullout supports opens to: 32 5/8D (83 cm) Overall: 56 5/16W 16 5/16D 31H (143 x 41 x 79 cm)

Available in Sandy Linen finish only

SEE PAGES 12, 13, 38, 39, 44, 45



062-78 Weathered Pier

Select hardwood solids; American white oak veneers

062-78



- 18 LAKE SHORE ÉTAGÈRE

Textured metal, shipped with two additional outside shelves

Third row: full length removeable shelf TV area with third shelf from top removed: 42W 15D 31H (107 x 38 x 79 cm) Overall: 74W 16D 69 3/4H (188 x 41 x 177 cm)

Available in Weathered Pier finish only

SEE PAGES 16, 17, 34, 35, 44, 45



Printed on FSC certified materia





P.O. BOX 30 • 1641 FAIRYSTONE PARK HWY • STANLEYTOWN, VA 24168 stanleyfurniture.com

Coastal Living* is a registered trademark of the Time Inc. Lifestyle Group and is used under license by Stanley Furniture Company, Inc.