



INSPIRED BY THE LINEAR STYLE OF THE

Arts and Crafts movement; a distinctive look which dates back to the turn of the 20th century, but remains popular even today, Basecamp promises a lifetime of enduring style. Strong, masculine, timeless, Basecamp's craftsmanship will see your child through all life's adventures.

There's nothing fussy about Basecamp. Muscular lines, exposed joinery and heavy distressing lend an aged, rugged look and allow Basecamp to stand up to the rough and tumble world of boys of all ages.

Crafted from maple and select hardwood solids with cherry veneers, Basecamp is finished in warm cherry with heavy distressing. Comfort and functionality rule the design and Basecamp offers plenty of both with a variety of pieces to cover almost any sleep, storage and study need.

When it comes to kids, you can't be too safe. So like all of our furniture, Basecamp is made in our factory in Robbinsville, NC and features our exclusive SafeT3[™] process—three levels of product and environmental safeguards designed to ensure that our furniture is the safest you can buy.

Create the perfect Basecamp for your son.





BASECAMP

BED-5983-37, **Twin Bookcase Bed** (details p. 21) 890-0002-37, **Double Dresser** (details p. 23) RUSTIC CHERRY ANTIQUE 37

Spaceonow

187

IN THE DETAILS

BEAUTY IS IN THE DETAILS and that's especially true with this collection. Crafted from wood that's harvested exclusively from sustainable forests in North America, Basecamp is just one example of how we're able to reduce our carbon footprint on the environment by not importing lumber from a foreign source. Take a closer look at what makes Basecamp such a natural beauty.

Finish / Wood Characteristics

Rustic Cherry Antique – Basecamp is crafted from maple and select hardwood solids, plus cherry veneers and hand finished in rich warm cherry with heavy distressing such as flyspecking, worm holes and rasping.



RUSTIC CHERRY ANTIQUE 37



Quality Cues

It's one thing to claim quality and another to prove it. Young America is a work of art down to its core. We start with high quality American hardwoods and veneers from sustainable forests, then we build on the tradition of craftsmanship we've practiced for nearly a century.

- ☑ Wooden mattress platforms for all cribs
- Movetailed drawers in front and back
- Mortise and tenon joints
- 🗹 Clear coated finished drawers
- Corner blocked under drawer construction
- Solid hardwood corner blocks are glued and fastened in place with screws to strengthen the cases and chairs



WOODEN MATTRESS PLATFORM

An attached wooden mattress platform further insures the safety of your little one. Because their security gives you sweet dreams.

Hardware

Basecamp features heavy brushed brass bails on drawers with brushed brass knobs on smaller drawers.





BRUSHED BRASS KNOB

BRUSHED BRASS BAIL



DOVETAILING Old-fashioned craftsmanship for strength and lasting fit



SLIDE-IN BACK PANELS Completely sealed case protects precious contents. Screws, not staples, add strength.



WOOD CORNER BLOCKS Grooved, glued and fastened in place with screws for the most sturdy fits



ADJUSTABLE LEVELERS Adjustable inserts allow for easy set-up in older homes where floors may not be exactly level

Safety and Function Features

Look for the icons below in the product specification pages to learn more about the different features offered.



DRAWER STOPS

Heavy-duty metal guides slide smoothly, prevent warping and offer patented automatic stops preventing dangerous spills.



HI-LO BEDRAIL LOCKING SYSTEM

Hi-lock position raises the bed to accommodate underbed storage or sleep options. Or, select the Lo-lock position and add our PSR-3267 Pair Safety Rails to easily convert most twin and double beds to a transition bed.



ADJUSTABLE LEVELERS

Adjustable inserts allow for easy set-up in older homes where floors may not be exactly level.



SLAT-ROLL MATTRESS SUPPORT

Handy when underbed options are used, and bed rails are in Hi-lock position or a transition bed configuration. Each wood slat fastens with screws providing support without the need for a box spring or a bunkie board. Your mattress rests directly on the slat roll.



TIP RESTRAINTS

Taller cases feature our anti-tipping kit that can secure the backs of cases to the wall deterring dangerous tipping.



ELECTRONICS READY Openings in convenient but discreet places that allow cords to pass through.



CAPTAIN'S STORAGE DRAWERS Recognizing kid's rooms are often small, this storage option helps save valuable floor space.



UNDERBED SPACE SAVER A useful and easy option when a quick need for additional sleep space is needed.



UNDERBED TRUNDLE UNIT Provides additional sleep and storage room when space is at a premium.

890-001



safety first.

At Young America, we believe that when it comes to kids you can't be too safe. That thought guides every decision we make about our furniture and led us to develop Young America's exclusive **SafeT3** process—three levels of product and environmental safeguards designed to ensure that our furniture is the safest you can buy.

safety engineered

Safety doesn't just happen. It's achieved. That's why our commitment to safety begins before the first piece of lumber is ever cut—in the planning phase. We've developed our own system of safety features that surpass even the most stringent mandatory safety regulations set by the Consumer Product Safety Commission (CPSC). And Young America doesn't stop there; we also exceed the voluntary product safety guidelines created by groups such as the Juvenile Product Manufacturers Association (JPMA) and the American Society of Testing and Materials (ASTM). We're actively



involved with these groups to encourage increased regulation and even more stringent standards.

second. and third.



safety built

This is where the rubber meets the road safety-wise. From the way it's built to the materials we use, Young America's commitment to creating the safest possible environment for your child is easy to see.

Quality Made in the USA

It's easier to ensure safety when your products are made close to home by our own employees. That's why all but a few component parts of our furniture are made right here in our Robbinsville, North Carolina factory. Those parts that aren't are subject to the same industry-leading quality and safety standards as the rest of our products.

We start with high quality American hardwoods and veneers from sustainable forests located within 300 miles of our factories, then build on the tradition of craftsmanship we've practiced since 1924, with features like mortise and tenon joints, dovetailed drawers in front and back and



wooden mattress platforms for all cribs. All our paints and finishes are phthalateand lead-free.

Green. In Every Color.

Made in the USA is also good for our environment. Because our products don't have to ship from overseas, we reduce our carbon footprint. We also work to reduce packaging materials and recover and reuse manufacturing materials, further reducing our impact on the planet.

safety certified

It's one thing to say you're safe and another thing to prove it, so Young America invites third party certification for our products.

Intertek

Intertek, the leading independent third party certification lab for safety and design, takes us beyond testing, by inspecting and certifying our products. We reduce risk by Intertek



incorporating safe manufacturing principles and processes, and mitigate mistakes that undermine quality or safety.

GREENGUARD®

Children spend nearly 85% of their time indoors, where the air can be two-to-five times more polluted than



outdoor air because of toxic chemical emissions from everyday products. GREENGUARD Certification means our product have been independently tested to meet the most stringent chemical emissions standards in the world.



Testing in a dynamic environmental chamber where air flow simulates actual use.

For more information, visit youngAmerica.com.



builttogrow[™]

BTG-2250-37, **Built to Grow Panel/Slat Crib** (details p. 20) RUSTIC CHERRY ANTIQUE 37

m



Additional items may be needed to convert crib as displayed. Please consult your retailer.



Children grow. Needs change. Taste evolves. Style transforms. In fact, the one thing you can count on with children is change. That's why we build Basecamp— and all Young America furniture—with the ability to adapt to all the changes your child will face.

From the infant safe haven to the rough and tumble world of toddlers, from the multi-use play/chill space of tweens to the uber-private world of teens, your child's room reflects the stages of their lives. Basecamp offers a range of sleep storage and study options to see them through it all.

What's more, our commitment to quality construction means Basecamp is built to withstand more than just the day-to-day rigors of childhood; it's built to endure the year-to-year tests of today's youth. Plus its strong, spare lines stylishly accommodate decades of room makeovers.



Built to Grow cribs provide safety at every stage as they change with your child offering a full range of storage options to see them from infancy through toddler, tween and teenage years. 

GENTLEMAN'S CHEST NO LONGER AVAILABLE.



CHS-3300-37 Changing Station

890-0001-37 **Single Dresser** RUSTIC CHERRY ANTIQUE 37 (details p. 23)



BTG-2000-37 Built to Grow Slat Crib RUSTIC CHERRY ANTIQUE 37 (details p. 20)



Cap molding on the Stationary Crib's head and footboard add polish and style.



SSC-1400-37 Stationary Crib RUSTIC CHERRY ANTIQUE 37 (details p. 20)






890-0032-37 Vertical Mirror (details p. 23)

890-0002-37 Double Dresser RUSTIC CHERRY ANTIQUE 37 (details p. 23)



At just over 12 weeks, Ryan is a cowboy in the making. He recently discovered his trusty steed, Pony, and, of course, his thumb.











>>

Our stationary cribs also morph from crib to toddler bed to daybed.

Additional items may be needed to convert crib as displayed. Please consult your retailer.



A handy pullout trundle makes sleepovers a cinch.





890-0770-37 **Twin Bunk Bed** RUSTIC CHERRY ANTIQUE 37 (details p. 22)

shown on p. 12 with TSU-0069-37 Underbed Trundle Unit (details p. 22)



890-0012-37 Drawer Chest RUSTIC CHERRY ANTIQUE 37 (details p. 23)

TILTING MIRROR NO LONGER AVAILABLE.



RUSTIC CHERRY ANTIQUE 37





890-0082-37 Night Stand RUSTIC CHERRY ANTIQUE 37 (details p. 23)

890-0041-37 Double Low Post Panel Bed RUSTIC CHERRY ANTIQUE 37 (details p. 21)

shown on p. 15 with TSU-OO69-37 Underbed Trundle Unit (details p. 22)




CHR-0071-37 Banker's Chair RUSTIC CHERRY ANTIQUE 37 (details p. 24)



890-0027-37 Student Desk RUSTIC CHERRY ANTIQUE 37 (details p. 24)

RUSTIC CHERRY ANTIQUE 37



Harrison is always on the go. He rolls from sport to sport, season after season, which often transforms his space into a large locker room.





BED-5183-37, **Twin Panel Bed** (details p. 20) 890-0082-37, **Night Stand** (details p. 23) WAL-8280-37, **Drawer Bookcase** (details p. 25) WAL-8190-37, **Large Console** (details p. 25) WAL-8290-37, **Door Bookcase** (details p. 25) WAL-8120-37, **Storage Hutch** (details p. 25)

τc

0.0

5

A 1 1

(O)

0

RUSTIC CHERRY ANTIQUE 37

(B)

ß

WALL UNITS

Create storage central with our customizable wall units. Choose from a range of bookcases and storage hutches to create your base. Then pair it with whatever you need. Baby's room? Choose a dresser with a changing station. Tween haven? Tuck a cozy bed between bookcases. Study time? Fit a desk within arms reach of all their essentials. The best part is that no matter where you start, your storage can grow right along with your child.

WAL-8270-37 Open Bookcase RUSTIC CHERRY ANTIQUE 37 (details p. 25)

WAL-812O-37 Storage Hutch RUSTIC CHERRY ANTIQUE 37 (details p. 25)

WAL-8290-37 Door Bookcase RUSTIC CHERRY ANTIQUE 37 (details p. 25)

CHS-3300-37 Changing Station RUSTIC CHERRY ANTIQUE 37 (details p. 23)

890-0001-37 Single Dresser RUSTIC CHERRY ANTIQUE 37 (details p. 23)

WAL-8280-37 Drawer Bookcase RUSTIC CHERRY ANTIQUE 37 (details p. 25)

WAL-812O-37 Storage Hutch RUSTIC CHERRY ANTIQUE 37 (details p. 25)

WAL-8290-37 Door Bookcase RUSTIC CHERRY ANTIQUE 37 (details p. 25)

BED-5983-37 **Twin Bookcase Bed** RUSTIC CHERRY ANTIQUE 37 (details p. 21)









WAL-8260-37 Narrow Bookcase RUSTIC CHERRY ANTIQUE 37 (details p. 25)

WAL-812O-37 Storage Hutch RUSTIC CHERRY ANTIQUE 37 (details p. 25)

WAL-8260-37 Narrow Bookcase RUSTIC CHERRY ANTIQUE 37 (details p. 25)

CHS-3300-37 Changing Station RUSTIC CHERRY ANTIQUE 37 (details p. 23)

WAL-8190-37 Large Console RUSTIC CHERRY ANTIQUE 37 (details p. 25)

WAL-8290-37 Door Bookcase RUSTIC CHERRY ANTIQUE 37 (details p. 25)

WAL-812O-37 Storage Hutch RUSTIC CHERRY ANTIQUE 37 (details p. 25)

WAL-8270-37 Open Bookcase RUSTIC CHERRY ANTIQUE 37 (details p. 25)

WAL-8220-37 Writing Desk RUSTIC CHERRY ANTIQUE 37 (details p. 24)

CHR-0070-37 Student Chair RUSTIC CHERRY ANTIQUE 37 (details p. 24)

CRIBS/BEDS



BTG-2000 BUILT TO GROW SLAT CRIB

Mattress platform has two height adjustments Ends have openings for bumper ties Overall: 30 11/16W 51 1/2H 58L (78 x 131 x 147 cm)

BTK-323O Toddler Bed Kit

Purchase converts crib to toddler bed/daybed Includes toddler bed rail and frame

56 1/4W 1 3/16D 36 3/8H (143 x 3 x 92 cm)

BTF-3235 Built to Grow Conversion Kit

Purchase converts crib to 4/6 double bed

Consists of RLS-0050 3/3-4/6 Pair of Hook on Rails

SLR-0468 4/6 Slat Roll

4/6 bed will accommodate PSR-3267 Safety Rails

Can be used as headboard only with metal bed frame

Accommodates underbed storage/trundle options

When converted to 4/6 bed: 58 3/8W 51 1/2H 79 5/8L (148 x 131 x 202 cm)

SEE PAGES 8. 9





SSC-1400 STATIONARY CRIB

Mattress platform has two height adjustments Ends have openings for bumper ties

STK-3435 Stationary Toddler Kit

Purchase converts crib to toddler bed/daybed includes toddler bed rail and frame 37 7/8W 15 1/8H (96 x 38 cm)

Overall: 32 3/8W 43 7/8H 57L (82 x 111 x 145 cm)

SEE PAGES 10, 11



BTG-2250 BUILT TO GROW PANEL/SLAT CRIB

Mattress platform has two height adjustments Ends and headboard have openings for bumper ties

Overall: 31 7/16W 55 1/16H 59 L (80 x 140 x 150 cm)

BTK-323O Toddler Bed Kit

Purchase converts crib to toddler bed/daybed Includes toddler bed rail and frame 56 1/4W 1 3/16D 36 3/8H (143 x 3 x 92 cm)

BTF-3235 Built to Grow Conversion Kit

Purchase converts crib to 4/6 double bed Consists of RLS-0050 3/3-4/6 Pair of Hook on Rails

SLR-0468 4/6 Slat Roll

4/6 bed will accommodate PSR-3267 Safety Rails

Accommodates underbed storage/trundle options

When converted to 4/6 bed: 60 1/2W 52H 79 9/16L (154 x 132 x 202 cm)

SEE PAGS 6, 7





BED-5183 TWIN PANEL BED

HBD-5183 Panel Headboard 3/3 bored for metal frame 42 7/8W 50 3/4H (109 x 129 cm)

FTB-5183 Panel Footboard 3/3 42 7/8W 27 1/8H (109 x 69 cm)

RLS-OO50 Pair Wood Rails 3/3-4/6 (Hook) 5 1/4H 76L (13 x 193 cm)

SLR-O368 Slat Roll 3/3

bottom of side rail to floor: low lock 7 1/2H (19 cm) bottom of side rail to floor: high lock 13 1/2H (34 cm)

Overall: 42 7/8W 50 3/4H 81 3/4L (109 x 129 x 208 cm)

SEE COVER, PAGE 16



BED-5184 DOUBLE PANEL BED

HBD-5184 Panel Headboard 4/6 bored for metal frame 57 7/8W 50 3/4H (147 × 129 cm)

FTB-5184 Panel Footboard 4/6 57 7/8W 27 1/8H (147 x 69 cm)

RLS-OO50 Pair Wood Rails 3/3-4/6 (Hook) 5 1/4H 76L (13 x 193 cm)

SLR-O468 Slat Roll 4/6

bottom of side rail to floor: low lock 7 1/2H (19 cm) bottom of side rail to floor: high lock 13 1/2H (34 cm)

Overall: 57 7/8W 50 3/4H 81 3/4L (147 × 129 × 208 cm)



NOTE: Young America may find it necessary to make changes to prices, colors, materials, equipment and specifications at any time or even discontinue certain items. We'll try not to, but our lawyers say we have to let you know that it could happen.



BED-5983 TWIN BOOKCASE BED

HBD-5983 Bookcase Headboard 3/3 Two cord holes, three adjustable shelves, bored for metal frame 48 1/2W 10D 51H (123 x 25 x 130 cm)

FTB-5983 Bookcase Footboard, Spacers and Slat System 3/3 44 7/8W 14 1/2H (114 x 37 cm)

LRB-O379 Left and Right Drawer Bases

WILL NOT ACCOMMODATE SAFETY RAILS OR UNDERBED STORAGE

bottom of side rail to floor: 4 5/16H (11 cm) Overall: 48 1/2W 51H 88 1/16L (123 × 130 × 224 cm)

SEE INSIDE FRONT COVER, PAGES 1, 18



BED-5984 DOUBLE BOOKCASE BED

HBD-5984 Bookcase Headboard 4/6 Two cord holes, three adjustable shelves, bored for metal frame 63 1/2W 10D 51H (161 x 25 x 130 cm)

FTB-5984 Bookcase Footboard, Spacers and Slat System 4/6 59 7/8W 14 1/2H (152 x 37 cm)

LRB-O379 Left and Right Drawer Bases

WILL NOT ACCOMMODATE SAFETY RAILS OR UNDERBED STORAGE

bottom of side rail to floor: 4 5/16H (11 cm) Overall: 63 1/2W 51H 88 1/16L

(161 x 130 x 224 cm)





890-0036 TWIN LOW POST PANEL BED

890-0136 Low Post Panel Headboard 3/3 bored for metal frame 42 1/8W 51H (107 x 130 cm)

890-0236 Low Post Panel Footboard 3/3 42 1/8W 27 1/2H (107 x 70 cm)

RLS-OO50 Pair Wood Rails 3/3-4/6 (Hook) 5 1/4H 76L (13 x 193 cm)

SLR-O368 Slat Roll 3/3 bottom of side rail to floor: low lock

bottom of side rail to floor: high lock 13 1/2H (34 cm)

Overall: 42 1/8W 51H 81 1/2L (107 x 130 x 207 cm)



890-0041 DOUBLE LOW POST PANEL BED

890-0141 Low Post Panel Headboard 4/6 bored for metal frame 57 1/8W 51H (145 x 130 cm)

890-0241 Low Post Panel Footboard 4/6 57 1/8W 27 1/2H (145 x 70 cm)

RLS-OO5O Pair Wood Rails 3/3-4/6 (Hook) 5 1/4H 76L (13 x 193 cm)

SLR-O468 Slat Roll 4/6

bottom of side rail to floor: low lock 7 1/2H (19 cm) bottom of side rail to floor: high lock 13 1/2H (34 cm)

Overall: 57 1/8W 51H 81 1/2L (145 x 130 x 207 cm)

SEE PAGES 14, 15



890-0046 QUEEN LOW POST PANEL BED

890-0146 Low Post Panel Headboard 5/0 bored for metal frame 64 1/8W 52H (163 x 132 cm)

890-0246 Low Post Panel Footboard 5/0 64 1/8W 27 1/2H (163 x 70 cm)

RLS-OO51 Pair Wood Rails 5/O (Hook) 5 1/4H 82L (13 × 208 cm)

bottom of side rail to floor: low lock only 7 1/2H (19 cm)

Overall: 64 1/8W 52H 87 1/2L (163 x 132 x 222 cm)



890-0750 TWIN HALF BUNK BED 890-0735 Bunk Ends 3/3

RLS-OO52 Pair Wood Rails (Bolt) 3/3-4/6 5 1/4H 76L (13 x 193 cm)

SLR-O368 Slat Roll 3/3

bottom of side rail to floor: low lock 7H (18 cm) bottom of side rail to floor: high lock 13 1/2H (34 cm)

Overall: 47 1/4W 40H 82L (120 x 102 x 208 cm)

To convert to Twin Bunk Bed: 890-7750 Half Bunk Conversion to Twin Bunk Bed

890-0735 Bunk Ends 3/3

RLS-OO52 Pair Wood Rails (Bolt) 3/3-4/6 5 1/4H 76L (13 x 193 cm)

SLR-O368 Slat Roll 3/3

LAD-0769 Bunk Ladder

GRL-0800 One Set of Bunk Guard Rails



890-0755 DOUBLE HALF BUNK BED

890-0745 Bunk Ends 4/6

RLS-OO52 Pair Wood Rails (Bolt) 3/3-4/6 5 1/4H 76L (13 x 193 cm)

SLR-O468 Slat Roll 4/6

bottom of side rail to floor: low lock 7H (18 cm) bottom of side rail to floor: high lock 13 1/2H (34 cm)

Overall: 62 1/4W 40H 82L (158 x 102 x 208 cm)

To convert to Double over Double Bunk Bed: 890-7775 Half Bunk Conversion to Double Over Double Bunk Bed

890-0745 Bunk Ends 4/6

RLS-OO52 Pair Wood Rails (Bolt) 3/3-4/6 5 1/4H 76L (13 x 193 cm)

SLR-0468 Slat Roll 4/6 LAD-0769 Bunk Ladder GRL-0800 One Set of Bunk Guard Rails





890-0770 TWIN BUNK BED

**(2) 890-0735 Bunk Ends 3/3

RLS-0773 Two Pair Wood Rails

(Bolt), one pair guard rails, two pairs of wood rails, two slat rolls 3/3

LAD-0769 Bunk Ladder

headboard: 47 1/4W 40H (120 x 102 cm) footboard: 47 1/4W 32 3/4H (120 x 83 cm) bottom of side rail to floor: low lock 7H (18 cm) bottom of side rail to floor: high lock

13 1/2H (34 cm)

Overall: 47 3/4W 72 3/4H 82L (121 x 185 x 208 cm) SEE PAGES 12, 13



890-0775 DOUBLE OVER DOUBLE BUNK BED

**(2) 890-0745 Bunk Ends 4/6

RLS-0778 Two Pair Wood Rails

(Bolt), one pair guard rails, two pairs of wood rails, two slat rolls $4/6\,$

LAD-0769 Bunk Ladder

Overall: 62 1/4W 72 3/4H 82L (158 x 185 x 208 cm)



890-8350 TWIN OVER DOUBLE BUNK BED

**(2) 890-0735 One Set Bunk Ends

RLS-0773 Two Pair Wood Rails (Bolt), one pair guard rails, two pairs of wood rails, two slat rolls 3/3

SLR-O468 Slat Roll 4/6

bottom of side rail to floor: low lock 7H (18 cm) bottom of side rail to floor: high lock 13 1/2H (34 cm)

TFK-O57O Extension Kit and Bunk Ladder

Use with most 3/3 bunk (except BNK-7300) to create twin over full bunk; a SLR-0468 slat roll 4/6 is required

See measurements above for 890-0770

Overall: 60 1/4W 74 1/8H 82 3/4L (153 x 188 x 210 cm)



Bed Accessories

The following items are for use only with select beds from Basecamp.



LPF-3285 LOW PROFILE FOOTBOARD 3/3 43W 20 1/4H (109 x 51 cm)

Will accommodate underbed storage options



LPF-3290 LOW PROFILE FOOTBOARD 4/6 58W 201/4H (147 x 51 cm) Will accommodate underbed storage options



890-0279 CAPTAIN'S STORAGE DRAWERS

Four drawers, one adjustable shelf. Will not accommodate PSR-3267 safety rails. 76W 19 7/8D 19 1/2H (193 x 50 x 50 cm)

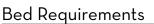
TSU-OO69 UNDERBED TRUNDLE UNIT

Can also be used with 4/6 double bed. Finished inside and out on all four sides; casters. 75W 40D 13H (191 x 102 x 33 cm)

SEE PAGES 12, 13, 14, 15

TFK-0570 EXTENSION KIT AND BUNK LADDER

Use with most 3/3 bunk (except BNK-7300 and 650 myHaven) to create twin over full bunk; a SLR-0468 slat roll 4/6 is required.



Crib Standard

Standard crib size mattress, 51 5/8 L $\,$ 27 1/4 W (131 x 69 cm), with a thickness not exceeding 6" (15 cm) Twin Bed

Standard twin size (3/3) mattress and box spring or twin size mattress with twin size slat roll

Double Bed

Standard double size (4/6) mattress and box spring or double size mattress with double size slat roll $\ensuremath{\mathbf{Queen Bed}}$

Standard queen size (5/0) mattress and box spring

Headboard Only

Use a mattress and box spring which correspond in size to size of headboard and a metal bed frame which attaches to the headboard.

Bunk Bed

Two standard twin size (3/3) mattresses (no bunkie board necessary with use of slat roll). The 3/3 Twin Bunk Beds include two 0368 3/3 Slat Rolls. (9" maximum thickness for mattress)

Double Over Double Bunk Bed

Two double size (4/6) mattresses (no bunkie board necessary with use of slat roll). The 4/6 Double Bunk Beds include two 0468 4/6 Slat Rolls. (9" maximum thickness for mattress)

Underbed Trundle Unit

Standard twin size (3/3) mattress (no bunkie board needed; 8 1/2" maximum thickness for mattress)

Underbed Space Saver

Standard twin size (3/3) mattress



BTK-3230 TODDLER BED KIT

For use with Built to Grow Cribs. Includes toddler bed rail and frame.

56 3/4W 1 3/16D 36 3/8H (143 x 3 x92 cm)



STK-3435 STATIONARY TODDLER KIT For use with Stationary Side Cribs. Includes toddler bed rail and frame.

37 7/8W 15 1/8H (96 x 38 cm)

PSR-3267 PAIR SAFETY RAILS

Will not fit on Captain's Storage Drawers 47W 16 1/2H (119 x 42 cm)



USS-0097 UNDERBED SPACE SAVER

upper position: 72W 38D 15 1/2H (183 x 97 x 39 cm) lower position: 72W 38D 5H (183 x 97 x 13 cm)

BTF-3235 BTG 4/6 DOUBLE BED CONVERSION KIT

RLS-0050 Pair Wood Rails 3/3-4/6 (Hook) 5 1/4H 76L (13 x 193 cm) SLR-0468 Slat Roll 4/6

RLS-0050 PAIR WOOD RAILS 5 1/4H 76L (13 x 193 cm) SLR-0368 SLAT ROLL 3/3 SLR-0468 SLAT ROLL 4/6

DRESSERS/CHESTS/NIGHT STANDS/MIRRORS



890-0001 SINGLE DRESSER Four drawers, accommodates CHS-3300 changing station

46 1/2W 19D 33 13/16H (118 x 48 x 86 cm) SEE PAGES 9, 18





890-0002 DOUBLE DRESSER Seven drawers, accommodates CHS-3300 changing station 56 9/16W 19D 33 13/16H (144 x 48 x 86 cm) SEE INSIDE FRONT COVER, PAGES 10, 11





CHS-3300 CHANGING STATION Use with most Young America dressers Includes pad and safety strap 43 1/4W 18 3/4D 9 1/2H (110 x 48 x 24 cm) SEE PAGES 9, 18, 19



890-0012 DRAWER CHEST Six drawers 40W 18D 49 7/8H (102 x 46 x 127 cm)





890-0013 BOOKCASE

One DVD/CD storage shelf with removable dividers, one adjustable shelf, one stationary shelf, two cord holes

32W 17 7/8D 60 1/2H (81 x 45 x 154 cm)





890-0030 SQUARE SHADOW BOX MIRROR

Plate: 31 3/4W 31 3/4H (81 x 81 cm) Overall: 38W 38H (97 x 97 cm)

890-0032 VERTICAL MIRROR Plate: 28W 35H (71 x 89 cm) Overall: 38 1/4W 45 7/16H (97 x 115 cm) SEE PAGES 10, 11



890-0080 NIGHT STAND One drawer, one stationary shelf 21W 17D 26H (53 x 43 x 66 cm)





890-0082 NIGHT STAND Three drawers 25W 16D 26H (64 x 41 x 66 cm) SEE COVER, PAGES 14, 15, 16





MIR-312O TILT MIRROR One drawer, no liner Plate: 22 3/4W 25 7/8H (58 x 66 cm) Overall: 30 3/8W 9 1/2D 34 1/2H (77 x 24 x 88 cm)



HUTCHES/DESKS/CHAIRS



890-0022 HUTCH

One adjustable shelf, one stationary shelf, two cord holes, cord management opening, mending plate kit 46 1/2W 12 1/2D 46H (118 x 32 x 117 cm)





890-0224 LARGE HUTCH

One sliding door, three adjustable shelves, one stationary shelf, three removable vertical partitions, one stationary DVD/CD storage shelf, one cord hole, one electrical outlet, cord management openings, mending plate kit 52W 12 1/2D 46H (132 x 32 x 117 cm)





WAL-8220 WRITING DESK

Two drawers, one drop front drawer, one stationary shelf

48 5/8W 22 1/2D 30H (124 x 57 x 76 cm) SEE PAGE 19





890-0027 STUDENT DESK

One drop front keyboard drawer, concealed cord storage, complete cord management, accommodates 890-0022 Hutch

46 1/2W 18D 30H (118 x 46 x 76 cm)





890-0226 COMPUTER DESK

Three drawers, one drop front keyboard drawer, accommodates 890-0224 Large Hutch

52W 24D 30H (132 x 61 x 76 cm)





CHR-0070 STUDENT CHAIR

Coastal Cloud fabric Seat: 17 1/2W 14 5/8D 17H (44 x 37 x 43 cm) Overall: 18 7/8W 18 5/8D 34 5/16H (48 x 47 x 87 cm) SEE PAGE 19



CHR-OO71 BANKER'S CHAIR 17W 19 1/4D 38 1/4H (43 x 49 x 97 cm) SEE PAGES 14, 15

WALL UNITS



WAL-8190 LARGE CONSOLE Four adjustable shelves, four cord holes, two storage drawers 48 3/8W 19 1/4D 34H (123 x 49 x 86 cm)

WAL-8260 NARROW

Two adjustable shelves,

two stationary shelves,

two cord holes, cord

management opening,

(41 x 39 x 199 cm)

SEE PAGE 19

two drawers, mending plate kit

16 1/16W 15 7/16D 78 1/4H

BOOKCASE

SEE PAGES 17, 19



WAL-8270 OPEN BOOKCASE

Two stationary shelves, three adjustable shelves, two cord holes, cord management opening, mending plate kit 30W 15 7/16D 78 1/4H (76 x 39 x 199 cm)

SEE PAGES 18, 19

WAL-8280 DRAWER

Two adjustable shelves,

two stationary shelves,

management openings,

two drawers, mending

30W 157/16D 781/4H

(76 x 39 x 199 cm)

SEE PAGES 17, 18

two cord holes, cord

BOOKCASE

plate kit



WAL-8290 DOOR BOOKCASE

One stationary shelf, two adjustable shelves, two cord holes, cord management opening, two doors, one adjustable shelf behind doors, mending plate kit 30W 15 7/16D 78 1/4H (76 x 39 x 199 cm)

SEE PAGES 17, 18, 19



WAL-812O STORAGE HUTCH

Two vertical partitions, two cord holes, attachment brackets, accommodates 3/3 bed in wall system

48 3/4W 15 7/16D 15 3/8H (124 x 39 x 39 cm)

SEE PAGES 17, 18, 19



WAL-8230 LARGE STORAGE HUTCH

Two stationary vertical partitions, two cord holes, attachment brackets, accommodates 4/6 bed in wall system

63 3/4W 15 7/16D 15 3/8H (162 x 39 x 39 cm)



join the club

Becoming a member of the Y.A. Club is the best way to experience all that Young America has to offer. We'll update you on new product introductions, give you chances to win future discounts, keep you posted on your purchases and allow you to create your own wish list of Young America products.



BUILD YOUR WISH LIST

As you browse youngAmerica.com, add items to your wish list. Then you can share your wish list with family and friends or your preferred retailer. Print it out or email it to the grandparents!

REGISTER YOUR PURCHASES

To ensure that you're always up to date, register your purchases here on youngAmerica.com. In the event we add or discontinue items or collections, we'll notify you so you can locate what you want or need to round out your child's room.

Register today at youngAmerica.com/account/signup





AN AMERICAN FURNITURE MANUFACTURER SINCE 1924



YOUNG AMERICA IS A REGISTERED TRADEMARK OF STANLEY FURNITURE COMPANY, INC.

P.O. BOX 30 • 1641 FAIRYSTONE PARK HWY • STANLEYTOWN, VA 24168 youngAmerica.com